antibodies -online.com





anti-Desmocollin 1 antibody (AA 486-686)



Images



\sim				
	11/6	٦r١	/10	۱۸.

Quantity:	100 μL
Target:	Desmocollin 1 (DSC1)
Binding Specificity:	AA 486-686
Reactivity:	Human
Host:	Rabbit
Clonality:	Polyclonal
Conjugate:	This Desmocollin 1 antibody is un-conjugated
Application:	Western Blotting (WB), Immunohistochemistry (IHC), Immunoprecipitation (IP), Immunocytochemistry (ICC)

Product Details

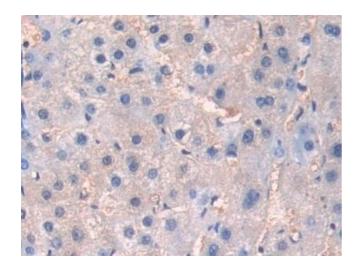
Target:

Purpose:	Polyclonal Antibody to Desmocollin 1 (DSC1)
Immunogen:	Recombinant Desmocollin 1 (DSC1) corresdonding to Ala486~Asn686 with N-terminal His Tag
Isotype:	IgG
Specificity:	The antibody is a rabbit polyclonal antibody raised against DSC1. It has been selected for its ability to recognize DSC1 in immunohistochemical staining and western blotting.
Purification:	Antigen-specific affinity chromatography followed by Protein A affinity chromatography
Target Details	

Desmocollin 1 (DSC1)

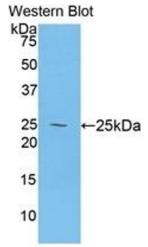
Target Details

Alternative Name:	Desmocollin 1 (DSC1 Products)
Background:	CDHF1, DG2/DG3, Cadherin family member 1, Desmosomal glycoprotein 2/3
Application Details	
Application Notes:	Western blotting: 0.5-2 μg/mL
	Immunohistochemistry: 5-20 μg/mL
	Immunocytochemistry: 5-20 μg/mL
	Optimal working dilutions must be determined by end user.
Comment:	The thermal stability is described by the loss rate. The loss rate was determined by accelerated
	thermal degradation test, that is, incubate the protein at 37°C for 48h, and no obvious
	degradation and precipitation were observed. The loss rate is less than 5% within the expiration
	date under appropriate storage condition.
Restrictions:	For Research Use only
Handling	
Format:	Liquid
Buffer:	0.01M PBS, pH 7.4, containing 0.05 % Proclin-300, 50 % glycerol.
Preservative:	ProClin
Precaution of Use:	This product contains ProClin: a POISONOUS AND HAZARDOUS SUBSTANCE which should be
	handled by trained staff only.
Storage:	4 °C,-20 °C
Storage Comment:	Store at 4°C for frequent use. Stored at -20°C in a manual defrost freezer for two year without
	detectable loss of activity. Avoid repeated freeze-thaw cycles.
Expiry Date:	24 months



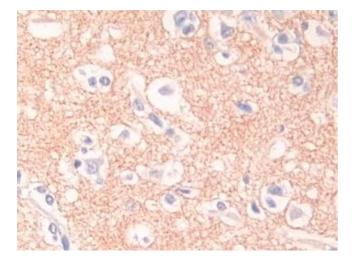
Immunohistochemistry

Image 1. Detection of DSC1 in Human Liver Tissue using Polyclonal Antibody to Desmocollin 1 (DSC1)



Western Blotting

Image 2. Detection of Recombinant DSC1, Human using Polyclonal Antibody to Desmocollin 1 (DSC1)



Immunohistochemistry

Image 3. Detection of DSC1 in Human Cerebrum Tissue using Polyclonal Antibody to Desmocollin 1 (DSC1)

Please check the product details page for more images. Overall 5 images are available for ABIN7436270.