# antibodies -online.com





## anti-PCYOX1 antibody (AA 174-505)



## **Images**



Go to Product page

( )	ve	K\ /		A .
	$\cup$	1 V/	-	V۷

Quantity:	100 μL
Target:	PCYOX1
Binding Specificity:	AA 174-505
Reactivity:	Human
Host:	Rabbit
Clonality:	Polyclonal
Conjugate:	This PCYOX1 antibody is un-conjugated
Application:	Western Blotting (WB), Immunohistochemistry (IHC), Immunoprecipitation (IP), Immunocytochemistry (ICC)


## **Product Details**

Purpose:	Polyclonal Antibody to Prenylcysteine Oxidase 1 (PCYOX1)	
lmmunogen:	Recombinant Prenylcysteine Oxidase 1 (PCYOX1) corresdonding to Tyr174~Leu505 with N-terminal His and GST Tag	
Isotype:	IgG	
Specificity:	The antibody is a rabbit polyclonal antibody raised against PCYOX1. It has been selected for its ability to recognize PCYOX1 in immunohistochemical staining and western blotting.	
Cross-Reactivity:	Mouse	
Purification:	Antigen-specific affinity chromatography followed by Protein A affinity chromatography	

Target:	PCYOX1	
- Target.		
Alternative Name:	Prenylcysteine Oxidase 1 (PCYOX1 Products)	
Background:	PCL1, Prenylcysteine lyase	
Application Details		
Application Notes:	Western blotting: 0.5-2 μg/mL	
	Immunohistochemistry: 5-20 μg/mL	
	Immunocytochemistry: 5-20 μg/mL	
	Optimal working dilutions must be determined by end user.	
Comment:	The thermal stability is described by the loss rate. The loss rate was determined by accelerated	
	thermal degradation test, that is, incubate the protein at 37°C for 48h, and no obvious	
	degradation and precipitation were observed. The loss rate is less than 5% within the expiration	
	date under appropriate storage condition.	
Restrictions:	For Research Use only	


## Handling

Format:	Liquid	
Buffer:	0.01M PBS, pH 7.4, containing 0.05 % Proclin-300, 50 % glycerol.	
Preservative:	ProClin	
Precaution of Use:	This product contains ProClin: a POISONOUS AND HAZARDOUS SUBSTANCE which should be handled by trained staff only.	
Storage:	4 °C,-20 °C	
Storage Comment:	Store at 4°C for frequent use. Stored at -20°C in a manual defrost freezer for two year without detectable loss of activity. Avoid repeated freeze-thaw cycles.	
Expiry Date:	24 months	



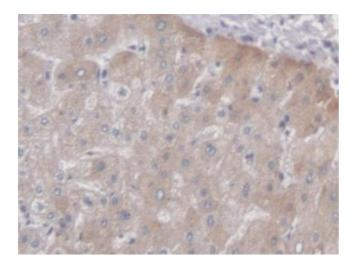
## **Western Blotting**

**Image 1.** Detection of PCYOX1 in Human Hela cell lysate using Polyclonal Antibody to Prenylcysteine Oxidase 1 (PCYOX1)



#### **Western Blotting**

**Image 2.** Detection of Recombinant PCYOX1, Human using Polyclonal Antibody to Prenylcysteine Oxidase 1 (PCYOX1)



## **Immunohistochemistry**

**Image 3.** Detection of PCYOX1 in Human Liver Tissue using Polyclonal Antibody to Prenylcysteine Oxidase 1 (PCYOX1)

Please check the product details page for more images. Overall 6 images are available for ABIN7436465.