# antibodies -online.com





# anti-Nephronectin antibody (AA 418-565)



# **Images**



#### Overview

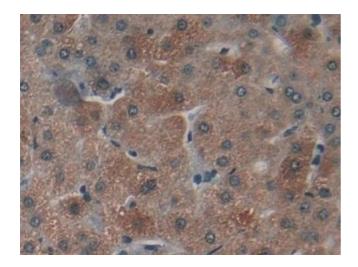
Quantity:	100 μL
Target:	Nephronectin (NPNT)
Binding Specificity:	AA 418-565
Reactivity:	Human
Host:	Rabbit
Clonality:	Polyclonal
Conjugate:	This Nephronectin antibody is un-conjugated
Application:	Western Blotting (WB), Immunohistochemistry (IHC), Immunoprecipitation (IP), Immunocytochemistry (ICC)

#### **Product Details**

Purpose:	Polyclonal Antibody to Nephronectin (NPNT)
Immunogen:	Recombinant Nephronectin (NPNT) corresdonding to Leu418~Arg565 with N-terminal His Tag
Isotype:	IgG
Specificity:	The antibody is a rabbit polyclonal antibody raised against NPNT. It has been selected for its ability to recognize NPNT in immunohistochemical staining and western blotting.
Cross-Reactivity:	Mouse
Purification:	Antigen-specific affinity chromatography followed by Protein A affinity chromatography

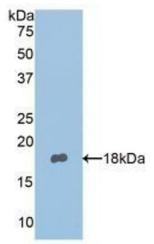
## **Target Details**

Target:	Nephronectin (NPNT)
Alternative Name:	Nephronectin (NPNT Products)
Background:	EGFL6L, POEM, Preosteoblast EGF-like repeat protein with MAM domain, Protein EGFL6-like
Application Details	
Application Notes:	Western blotting: 0.5-2 μg/mL Immunocytochemistry in formalin fixed cells: 5-20 μg/mL
	Immunohistochemistry in formalin fixed frozen section: 5-20 µg/mL Immunohistochemistry in
	paraffin section: 5-20 μg/mL Enzyme-linked Immunosorbent Assay: 0.05-2 μg/mL Optimal
	working dilutions must be determined by end user.
Comment:	The thermal stability is described by the loss rate. The loss rate was determined by accelerated
	thermal degradation test, that is, incubate the protein at 37°C for 48h, and no obvious
	degradation and precipitation were observed. The loss rate is less than 5% within the expiration
	date under appropriate storage condition.
Restrictions:	For Research Use only
Handling	
Format:	Liquid
Buffer:	PBS, pH 7.4, containing 0.02 % Sodium azide, 50 % glycerol.
Preservative:	Sodium azide
Precaution of Use:	This product contains Sodium azide: a POISONOUS AND HAZARDOUS SUBSTANCE which
	should be handled by trained staff only.
Storage:	4 °C,-20 °C
Storage Comment:	Store at 4°C for frequent use. Stored at -20°C in a manual defrost freezer for two year without
	detectable loss of activity. Avoid repeated freeze-thaw cycles.
Expiry Date:	24 months



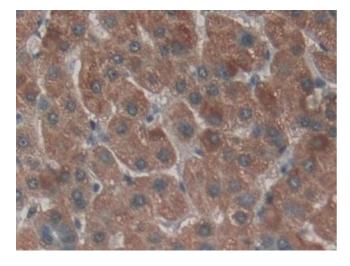
#### **Immunohistochemistry**

**Image 1.** Detection of NPNT in Human Liver Tissue using Polyclonal Antibody to Nephronectin (NPNT)



#### **Western Blotting**

Image 2. Detection of Recombinant NPNT, Human using Polyclonal Antibody to Nephronectin (NPNT)



### **Immunohistochemistry**

**Image 3.** Detection of NPNT in Human Liver cancer Tissue using Polyclonal Antibody to Nephronectin (NPNT)

Please check the product details page for more images. Overall 5 images are available for ABIN7436474.