antibodies -online.com





anti-BNIP3 antibody (AA 3-134)





Overview

Quantity:	100 μL
Target:	BNIP3
Binding Specificity:	AA 3-134
Reactivity:	Rat
Host:	Rabbit
Clonality:	Polyclonal
Conjugate:	This BNIP3 antibody is un-conjugated
Application:	Western Blotting (WB), Immunohistochemistry (IHC), Immunocytochemistry (ICC), Immunoprecipitation (IP)

Product Details

Purpose:	Polyclonal Antibody to Bcl2/Adenovirus E1B 19kDa Interacting Protein 3 (BNIP3)
Immunogen:	Recombinant Bcl2/Adenovirus E1B 19kDa Interacting Protein 3 (BNIP3) corresdonding to Gln3~Ala134 with N-terminal His and GST Tag
Isotype:	IgG
Specificity:	The antibody is a rabbit polyclonal antibody raised against BNIP3. It has been selected for its ability to recognize BNIP3 in immunohistochemical staining and western blotting.
Cross-Reactivity:	Human, Mouse, Pig
Purification:	Antigen-specific affinity chromatography followed by Protein A affinity chromatography

Target Details

Storage:

Expiry Date:

Storage Comment:

Target:	BNIP3
Alternative Name:	Bcl2/Adenovirus E1B 19kDa Interacting Protein 3 (BNIP3 Products)
Background:	NIP3
Pathways:	Autophagy, Brown Fat Cell Differentiation

Application Details	
Application Notes:	Western blotting: 0.5-2 μg/mL Immunohistochemistry: 5-20 μg/mL Immunocytochemistry: 5-20 μg/mL Optimal working dilutions must be determined by end user.
Comment:	The thermal stability is described by the loss rate. The loss rate was determined by accelerated thermal degradation test, that is, incubate the protein at 37°C for 48h, and no obvious degradation and precipitation were observed. The loss rate is less than 5% within the expiration date under appropriate storage condition.
Restrictions:	For Research Use only
Handling	
Format:	Liquid
Buffer:	PBS, pH 7.4, containing 0.02 % Sodium azide, 50 % glycerol.
Preservative:	Sodium azide
Precaution of Use:	This product contains Sodium azide: a POISONOUS AND HAZARDOUS SUBSTANCE which


should be handled by trained staff only.

4 °C,-20 °C

24 months


detectable loss of activity. Avoid repeated freeze-thaw cycles.

Store at 4°C for frequent use. Stored at -20°C in a manual defrost freezer for two year without



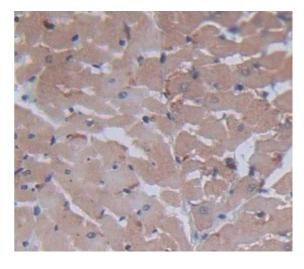
Western Blotting

Image 1. Detection of BNIP3 in Rat Skeletal muscle lysate using Polyclonal Antibody to Bcl2/Adenovirus E1B 19 kDa Interacting Protein 3 (BNIP3)



Western Blotting

Image 2. Detection of Recombinant BNIP3, Rat using Polyclonal Antibody to Bcl2/Adenovirus E1B 19 kDa Interacting Protein 3 (BNIP3)



Immunohistochemistry

Image 3. #VALUE!

Please check the product details page for more images. Overall 4 images are available for ABIN7436699.