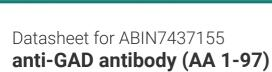
antibodies -online.com







Images



Go to Product pag

_					
	W	0	rv	10	W

Quantity:	100 μL	
Target:	GAD (GAD1)	
Binding Specificity:	AA 1-97	
Reactivity:	Rat	
Host:	Rabbit	
Clonality:	Polyclonal	
Conjugate:	This GAD antibody is un-conjugated	
Application:	Western Blotting (WB), Immunohistochemistry (IHC), Immunoprecipitation (IP), Immunocytochemistry (ICC)	

Product Details

Purpose:	Polyclonal Antibody to Glutamate Decarboxylase 1, Brain (GAD1)	
Immunogen:	Recombinant Glutamate Decarboxylase 1, Brain (GAD1) corresdonding to Met1~Leu97 (Accession # P18088) with N-terminal His Tag	
Isotype:	IgG	
Specificity:	The antibody is a rabbit polyclonal antibody raised against GAD1. It has been selected for its ability to recognize GAD1 in immunohistochemical staining and western blotting.	
Cross-Reactivity:	Human, Mouse	
Purification:	Antigen-specific affinity chromatography followed by Protein A affinity chromatography	


Target Details

Target:	GAD (GAD1)	
Alternative Name:	Glutamate Decarboxylase 1, Brain (GAD1 Products)	
Background:	GAD67, SCP, 67 kDa glutamic acid decarboxylase, Glutamate decarboxylase 67 kDa isoform	
Application Details		
Application Notes:	Western blotting: 0.5-2 μg/mL	
	1:500-2000 Immunohistochemistry: 5-20 μg/mL	
	1:50-200 Immunocytochemistry: 5-20 μg/mL	
	1:50-200 Optimal working dilutions must be determined by end user.	
Comment:	The thermal stability is described by the loss rate. The loss rate was determined by accelerated	
	thermal degradation test, that is, incubate the protein at 37°C for 48h, and no obvious	
	degradation and precipitation were observed. The loss rate is less than 5% within the expiration	
	date under appropriate storage condition.	
Restrictions:	For Research Use only	
Handling		
Format:	Liquid	
Buffer:	0.01M PBS, pH 7.4, containing 0.05 % Proclin-300, 50 % glycerol.	
Preservative:	ProClin	
Precaution of Use:	This product contains ProClin: a POISONOUS AND HAZARDOUS SUBSTANCE which should be	
	handled by trained staff only.	
Storage:	4 °C,-20 °C	
Storage Comment:	Store at 4°C for frequent use. Stored at -20°C in a manual defrost freezer for two year without	
	detectable loss of activity. Avoid repeated freeze-thaw cycles.	
Expiry Date:	24 months	



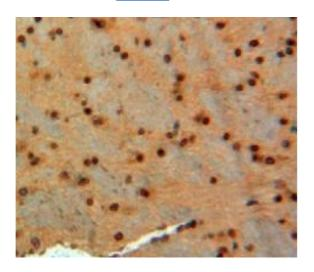
Western Blotting

Image 1. Detection of GAD1 in Mouse Cerebrum lysate using Polyclonal Antibody to Glutamate Decarboxylase 1, Brain (GAD1)



Western Blotting

Image 2. Detection of Recombinant GAD1, Rat using Polyclonal Antibody to Glutamate Decarboxylase 1, Brain (GAD1)



Immunohistochemistry

Image 3. #VALUE!

Please check the product details page for more images. Overall 5 images are available for ABIN7437155.