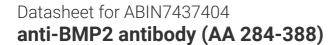
antibodies -online.com







Images



Go to Product page

\sim							
	1//	\Box	r۱	/ [\bigcirc	1	٨,

Quantity:	100 μL
Target:	BMP2
Binding Specificity:	AA 284-388
Reactivity:	Rabbit
Host:	Guinea Pig
Clonality:	Polyclonal
Conjugate:	This BMP2 antibody is un-conjugated
Application:	Western Blotting (WB), Immunohistochemistry (IHC), Immunoprecipitation (IP), Immunocytochemistry (ICC)

Product Details

Purpose:	Polyclonal Antibody to Bone Morphogenetic Protein 2 (BMP2)
Immunogen:	Recombinant Bone Morphogenetic Protein 2 (BMP2) corresdonding to Lys284~Val388 with N-terminal His Tag
Isotype:	lgG
Specificity:	The antibody is a cavia polyclonal antibody raised against BMP2. It has been selected for its ability to recognize BMP2 in immunohistochemical staining and western blotting.
Cross-Reactivity:	Human, Mouse, Rat
Purification:	Antigen-specific affinity chromatography followed by Protein A affinity chromatography

Target Details

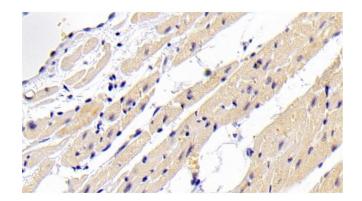
Target:	BMP2
Alternative Name:	Bone Morphogenetic Protein 2 (BMP2 Products)
Background:	BMP2A, BMP-2A, Hemochromatosis Modifier
Pathways:	Regulation of Hormone Metabolic Process, Regulation of Hormone Biosynthetic Process, Regulation of Muscle Cell Differentiation, Growth Factor Binding, Positive Regulation of fat Cell Differentiation

Application Details

Application Notes:	Western blotting: 0.5-2 μg/mL		
	Immunohistochemistry: 5-20 μg/mL		
	Immunocytochemistry: 5-20 μg/mL		
	Optimal working dilutions must be determined by end user.		
Comment:	The thermal stability is described by the loss rate. The loss rate was determined by accelerated		
	thermal degradation test, that is, incubate the protein at 37°C for 48h, and no obvious		
	degradation and precipitation were observed. The loss rate is less than 5% within the expiration		
	date under appropriate storage condition.		
Restrictions:	For Research Use only		

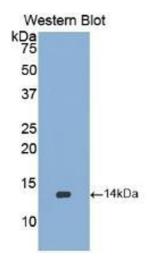
Handling

Format:	Liquid
	Liquid
Buffer:	PBS, pH 7.4, containing 0.02 % Sodium azide, 50 % glycerol.
Preservative:	Sodium azide
Precaution of Use:	This product contains Sodium azide: a POISONOUS AND HAZARDOUS SUBSTANCE which should be handled by trained staff only.
Storage:	4 °C,-20 °C
Storage Comment:	Store at 4°C for frequent use. Stored at -20°C in a manual defrost freezer for two year without detectable loss of activity. Avoid repeated freeze-thaw cycles.
Expiry Date:	24 months



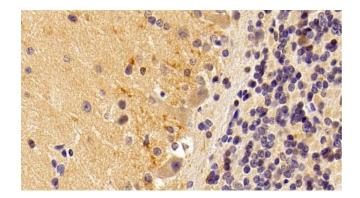
Immunohistochemistry

Image 1. Detection of BMP2 in Rabbit Cardiac Muscle Tissue using Polyclonal Antibody to Bone Morphogenetic Protein 2 (BMP2)



Western Blotting

Image 2. Detection of Recombinant BMP2, Rabbit using Polyclonal Antibody to Bone Morphogenetic Protein 2 (BMP2)



Immunohistochemistry

Image 3. Detection of BMP2 in Rabbit Cerebellum Tissue using Polyclonal Antibody to Bone Morphogenetic Protein 2 (BMP2)