# antibodies -online.com





# anti-Complement Factor B antibody (AA 34-159)



**Images** 



### Overview


Quantity:	100 μL
Target:	Complement Factor B (CFB)
Binding Specificity:	AA 34-159
Reactivity:	Rat
Host:	Rabbit
Clonality:	Polyclonal
Conjugate:	This Complement Factor B antibody is un-conjugated
Application:	Western Blotting (WB), Immunohistochemistry (IHC), Immunoprecipitation (IP), Immunocytochemistry (ICC)

#### **Product Details**

Purpose:	Polyclonal Antibody to Complement Factor B (CFB)
Immunogen:	Recombinant Complement Factor B (CFB) corresdonding to Val34~Asp159 (Accession # G3V615) with N-terminal His and GST Tag
Isotype:	IgG
Specificity:	The antibody is a rabbit polyclonal antibody raised against CFB. It has been selected for its ability to recognize CFB in immunohistochemical staining and western blotting.
Cross-Reactivity:	Mouse
Purification:	Antigen-specific affinity chromatography followed by Protein A affinity chromatography


## **Target Details**

rarget Details	
Target:	Complement Factor B (CFB)
Alternative Name:	Complement Factor B (CFB Products)
Background:	CF-B, BF, BFD, CFAB, GBG, H2-Bf, PBF2, B-Factor, Properdin, Properdin factor B, C3/C5 convertase, Glycine-rich beta glycoprotein
Pathways:	Complement System, Proton Transport, Ribonucleoside Biosynthetic Process
Application Details	
Application Notes:	Western blotting: 0.5-2 μg/mL
	Immunohistochemistry: 5-20 μg/mL
	Immunocytochemistry: 5-20 μg/mL
	Optimal working dilutions must be determined by end user.
Comment:	The thermal stability is described by the loss rate. The loss rate was determined by accelerated
	thermal degradation test, that is, incubate the protein at 37°C for 48h, and no obvious
	degradation and precipitation were observed. The loss rate is less than 5% within the expiration
	date under appropriate storage condition.
Restrictions:	For Research Use only
Handling	
Format:	Liquid
Buffer:	PBS, pH 7.4, containing 0.02 % Sodium azide, 50 % glycerol.
Preservative:	Sodium azide
Precaution of Use:	This product contains Sodium azide: a POISONOUS AND HAZARDOUS SUBSTANCE which
	should be handled by trained staff only.
Storage:	4 °C,-20 °C
Storage Comment:	Store at 4°C for frequent use. Stored at -20°C in a manual defrost freezer for two year without
	detectable loss of activity. Avoid repeated freeze-thaw cycles.
Expiry Date:	24 months



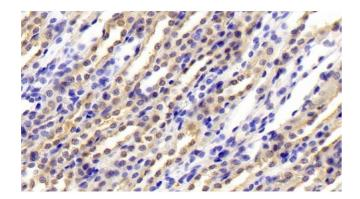
#### **Western Blotting**

**Image 1.** Detection of CFB in Mouse Serum using Polyclonal Antibody to Complement Factor B (CFB)



#### **Western Blotting**

Image 2. Detection of Recombinant CFB, Rat using Polyclonal Antibody to Complement Factor B (CFB)



# **Immunohistochemistry**

Image 3. Detection of CFB in Rat Kidney Tissue using Polyclonal Antibody to Complement Factor B (CFB)

Please check the product details page for more images. Overall 5 images are available for ABIN7438376.