# antibodies -online.com





# anti-DAO antibody (AA 292-460)

3 Images



Go to Product page

# Overview


Quantity:	100 μL
Target:	DAO (ABP1)
Binding Specificity:	AA 292-460
Reactivity:	Mouse
Host:	Rabbit
Clonality:	Polyclonal
Conjugate:	This DAO antibody is un-conjugated
Application:	Western Blotting (WB), Immunohistochemistry (IHC), Immunoprecipitation (IP), Immunocytochemistry (ICC)

# **Product Details**

Purpose:	Polyclonal Antibody to Amiloride Binding Protein 1 (ABP1)
Immunogen:	Recombinant Amiloride Binding Protein 1 (ABP1) corresdonding to His292~Asn460 (Accession #Q8JZQ5)
Isotype:	IgG
Specificity:	The antibody is a rabbit polyclonal antibody raised against ABP1. It has been selected for its ability to recognize ABP1 in immunohistochemical staining and western blotting.
Cross-Reactivity:	Rat
Purification:	Antigen-specific affinity chromatography followed by Protein A affinity chromatography


# **Target Details**

9	
Target:	DAO (ABP1)
Alternative Name:	Amiloride Binding Protein 1 (ABP1 Products)
Background:	AOC1, DAO, KAO, Histaminase, Kidney amine oxidase, Diamine Oxidase, Amiloride-sensitive
	amine oxidase, Amine oxidase copper domain-containing protein 1
Application Details	
Application Notes:	Western blotting: 0.5-2 μg/mL
	Immunohistochemistry: 5-20 μg/mL
	Immunocytochemistry: 5-20 μg/mL
	Optimal working dilutions must be determined by end user.
Comment:	The thermal stability is described by the loss rate. The loss rate was determined by accelerated
	thermal degradation test, that is, incubate the protein at 37°C for 48h, and no obvious
	degradation and precipitation were observed. The loss rate is less than 5% within the expiration
	date under appropriate storage condition.
Restrictions:	For Research Use only
Handling	
Format:	Liquid
Buffer:	0.01M PBS, pH 7.4, containing 0.05 % Proclin-300, 50 % glycerol.
Preservative:	ProClin
Precaution of Use:	This product contains ProClin: a POISONOUS AND HAZARDOUS SUBSTANCE which should be
	handled by trained staff only.
Storage:	4 °C,-20 °C
Storage Comment:	Store at 4°C for frequent use. Stored at -20°C in a manual defrost freezer for two year without
	detectable loss of activity. Avoid repeated freeze-thaw cycles.
Expiry Date:	24 months



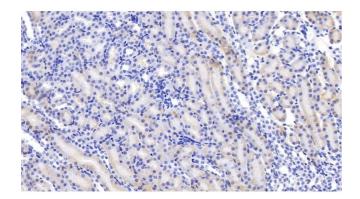
# **Western Blotting**

**Image 1.** Detection of ABP1 in Mouse Placenta lysate using Polyclonal Antibody to Amiloride Binding Protein 1 (ABP1)



### **Western Blotting**

Image 2. Detection of Recombinant DAO, Mouse using Polyclonal Antibody to Amiloride Binding Protein 1 (ABP1)



# **Immunohistochemistry**

**Image 3.** Detection of ABP1 in Mouse Kidney Tissue using Polyclonal Antibody to Amiloride Binding Protein 1 (ABP1)