antibodies -online.com





anti-LOXL2 antibody (AA 544-751)



Images



Overview

Quantity:	100 μL
Target:	LOXL2
Binding Specificity:	AA 544-751
Reactivity:	Human
Host:	Rabbit
Clonality:	Polyclonal
Conjugate:	This LOXL2 antibody is un-conjugated
Application:	Western Blotting (WB), Immunohistochemistry (IHC), Immunoprecipitation (IP), Immunocytochemistry (ICC)

Product Details

Purpose:	Polyclonal Antibody to Lysyl Oxidase Like Protein 2 (LOXL2)
Immunogen:	Recombinant Lysyl Oxidase Like Protein 2 (LOXL2) corresdonding to Ser544~Ser751
Isotype:	IgG
Specificity:	The antibody is a rabbit polyclonal antibody raised against LOXL2. It has been selected for its ability to recognize LOXL2 in immunohistochemical staining and western blotting.
Cross-Reactivity:	Mouse, Rat
Purification:	Antigen-specific affinity chromatography followed by Protein A affinity chromatography

Target Details

Storage Comment:

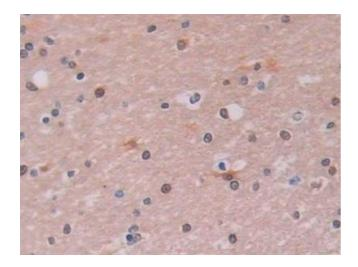
Expiry Date:

Target Details	
Target:	LOXL2
Alternative Name:	Lysyl Oxidase Like Protein 2 (LOXL2 Products)
Background:	LOR2, WS9-14, Lysyl oxidase homolog 2, Lysyl oxidase-related protein 2, Lysyl oxidase-related protein WS9-14
Pathways:	Chromatin Binding
Application Details	
Application Notes:	Western blotting: 0.5-2 μ g/mL Immunohistochemistry: 5-20 μ g/mL Immunocytochemistry: 5-20 μ g/mL Optimal working dilutions must be determined by end user.
Comment:	The thermal stability is described by the loss rate. The loss rate was determined by accelerated thermal degradation test, that is, incubate the protein at 37°C for 48h, and no obvious degradation and precipitation were observed. The loss rate is less than 5% within the expiration date under appropriate storage condition.
Restrictions:	For Research Use only
Handling	
Format:	Liquid
Buffer:	0.01M PBS, pH 7.4, containing 0.05 % Proclin-300, 50 % glycerol.
Preservative:	ProClin
Precaution of Use:	This product contains ProClin: a POISONOUS AND HAZARDOUS SUBSTANCE which should be handled by trained staff only.
Storage:	4 °C,-20 °C

detectable loss of activity. Avoid repeated freeze-thaw cycles.


24 months

Store at 4°C for frequent use. Stored at -20°C in a manual defrost freezer for two year without



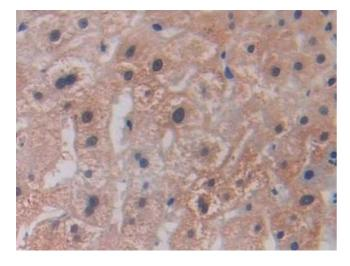
Immunohistochemistry

Image 1. Detection of LOXL2 in Human Cerebrum Tissue using Polyclonal Antibody to Lysyl Oxidase Like Protein 2 (LOXL2)



Western Blotting

Image 2. Detection of Recombinant LOXL2, Human using Polyclonal Antibody to Lysyl Oxidase Like Protein 2 (LOXL2)



Immunohistochemistry

Image 3. Detection of LOXL2 in Human Liver Tissue using Polyclonal Antibody to Lysyl Oxidase Like Protein 2 (LOXL2)

Please check the product details page for more images. Overall 7 images are available for ABIN7438565.