antibodies -online.com





anti-BACE2 antibody (AA 242-502)



Images



Go to Product pag

Overview


Quantity:	100 μL
Target:	BACE2
Binding Specificity:	AA 242-502
Reactivity:	Rat
Host:	Rabbit
Clonality:	Polyclonal
Conjugate:	This BACE2 antibody is un-conjugated
Application:	Western Blotting (WB), Immunohistochemistry (IHC), Immunoprecipitation (IP), Immunocytochemistry (ICC)

Product Details

Purpose:	Polyclonal Antibody to Beta Secretase 2 (BACE2)
Immunogen:	Recombinant Beta Secretase 2 (BACE2) corresdonding to Gly242~Val502 (Accession # Q6IE75) with N-terminal His and GST Tag
Isotype:	IgG
Specificity:	The antibody is a rabbit polyclonal antibody raised against BACE2. It has been selected for its ability to recognize BACE2 in immunohistochemical staining and western blotting.
Cross-Reactivity:	Human, Mouse
Purification:	Antigen-specific affinity chromatography followed by Protein A affinity chromatography


Target Details

rarget betans	
Target:	BACE2
Alternative Name:	Beta Secretase 2 (BACE2 Products)
Background:	AEPLC, ALP56, ASP1, ASP21, BAE2, CDA13, CEAP1, DRAP, Beta-Site APP Cleaving Enzyme 2, Aspartic-like protease 56 kDa, Aspartyl protease 1, Down region aspartic protease, Memapsin-1
Application Details	
Application Notes:	Western blotting: 0.5-2 μg/mL Immunohistochemistry: 5-20 μg/mL Immunocytochemistry: 5-20 μg/mL Optimal working dilutions must be determined by end user.
Comment:	The thermal stability is described by the loss rate. The loss rate was determined by accelerated thermal degradation test, that is, incubate the protein at 37°C for 48h, and no obvious degradation and precipitation were observed. The loss rate is less than 5% within the expiration date under appropriate storage condition.
Restrictions:	For Research Use only
Handling	
Format:	Liquid
Buffer:	PBS, pH 7.4, containing 0.02 % Sodium azide, 50 % glycerol.
Preservative:	Sodium azide
Precaution of Use:	This product contains Sodium azide: a POISONOUS AND HAZARDOUS SUBSTANCE which should be handled by trained staff only.
Storage:	4 °C,-20 °C
Storage Comment:	Store at 4°C for frequent use. Stored at -20°C in a manual defrost freezer for two year without detectable loss of activity. Avoid repeated freeze-thaw cycles.
Expiry Date:	24 months



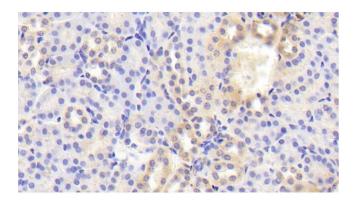
Western Blotting

Image 1. Detection of BACE2 in Rat Spleen lysate using Polyclonal Antibody to Beta Secretase 2 (BACE2)



Western Blotting

Image 2. Detection of Recombinant BACE2, Rat using Polyclonal Antibody to Beta Secretase 2 (BACE2)



Immunohistochemistry

Image 3. Detection of BACE2 in Mouse Kidney Tissue using Polyclonal Antibody to Beta Secretase 2 (BACE2)

Please check the product details page for more images. Overall 8 images are available for ABIN7438730.