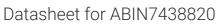
antibodies -online.com





anti-BCL2L2 antibody (AA 2-193)



Images



Overview


Quantity:	100 μL
Target:	BCL2L2
Binding Specificity:	AA 2-193
Reactivity:	Human
Host:	Rabbit
Clonality:	Polyclonal
Conjugate:	This BCL2L2 antibody is un-conjugated
Application:	Western Blotting (WB), Immunohistochemistry (IHC), Immunoprecipitation (IP), Immunocytochemistry (ICC)

Product Details

Purpose:	Polyclonal Antibody to B-Cell CLL/Lymphoma 2 Like Protein 2 (Bcl2L2)
Immunogen:	Recombinant B-Cell CLL/Lymphoma 2 Like Protein 2 (Bcl2L2) corresdonding to Ala2~Lys193 with N-terminal His Tag
Isotype:	IgG
Specificity:	The antibody is a rabbit polyclonal antibody raised against Bcl2L2. It has been selected for its ability to recognize Bcl2L2 in immunohistochemical staining and western blotting.
Cross-Reactivity:	Mouse, Pig, Rat
Purification:	Antigen-specific affinity chromatography followed by Protein A affinity chromatography

Target Details

rarget Details	
Target:	BCL2L2
Alternative Name:	B-Cell CLL/Lymphoma 2 Like Protein 2 (BCL2L2 Products)
Background:	BCL-W, BCLW, PPP1R51, Apoptosis regulator Bcl-W, Bcl-2-like protein 2
Application Details	
Application Notes:	Western blotting: 0.5-2 μ g/mL Immunohistochemistry: 5-20 μ g/mL Immunocytochemistry: 5-20 μ g/mL Optimal working dilutions must be determined by end user.
Comment:	The thermal stability is described by the loss rate. The loss rate was determined by accelerated thermal degradation test, that is, incubate the protein at 37°C for 48h, and no obvious degradation and precipitation were observed. The loss rate is less than 5% within the expiration date under appropriate storage condition.
Restrictions:	For Research Use only
Handling	
Format:	Liquid
Buffer:	0.01M PBS, pH 7.4, containing 0.05 % Proclin-300, 50 % glycerol.
Preservative:	ProClin
Precaution of Use:	This product contains ProClin: a POISONOUS AND HAZARDOUS SUBSTANCE which should be handled by trained staff only.
Storage:	4 °C,-20 °C
Storage Comment:	Store at 4°C for frequent use. Stored at -20°C in a manual defrost freezer for two year without detectable loss of activity. Avoid repeated freeze-thaw cycles.
Expiry Date:	24 months



Western Blotting

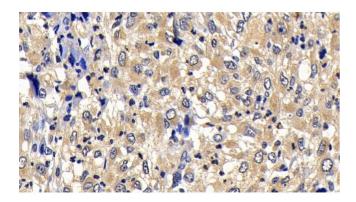
Image 1. Detection of Bcl2L2 in Porcine Cerebrum lysate using Polyclonal Antibody to B-Cell CLL/Lymphoma 2 Like Protein 2 (Bcl2L2)

kDa 70-44-33-26-22-22kDa 18-

10

Western Blotting

Image 2. Detection of Recombinant Bcl2L2, Human using Polyclonal Antibody to B-Cell CLL/Lymphoma 2 Like Protein 2 (Bcl2L2)



Immunohistochemistry

Image 3. Detection of Bcl2L2 in Human Liver cancer Tissue using Polyclonal Antibody to B-Cell CLL/Lymphoma 2 Like Protein 2 (Bcl2L2)

Please check the product details page for more images. Overall 5 images are available for ABIN7438820.