antibodies -online.com





Datasheet for ABIN7439114

anti-CHI3L1 antibody (AA 112-356)

3 Images



Go to Product page

\sim	
()\/△	rview
\cup	1 410 44

Quantity:	100 μL
Target:	CHI3L1
Binding Specificity:	AA 112-356
Reactivity:	Mouse
Host:	Rabbit
Clonality:	Polyclonal
Conjugate:	This CHI3L1 antibody is un-conjugated
Application:	Western Blotting (WB), Immunohistochemistry (IHC), Immunoprecipitation (IP), Immunocytochemistry (ICC)

Product Details

Purpose:	Polyclonal Antibody to Chitinase-3-like Protein 1 (CHI3L1)
Immunogen:	Recombinant Chitinase-3-like Protein 1 (CHI3L1) corresdonding to Ser112~Asp356 with N-terminal His Tag
Isotype:	IgG
Specificity:	The antibody is a rabbit polyclonal antibody raised against CHI3L1. It has been selected for its ability to recognize CHI3L1 in immunohistochemical staining and western blotting.
Purification:	Antigen-specific affinity chromatography followed by Protein A affinity chromatography

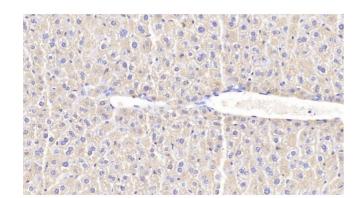
Target Details

	CHI3L1	Target:
--	--------	---------

Target Details	
Alternative Name:	Chitinase-3-like Protein 1 (CHI3L1 Products)
Target Type:	Viral Protein
Background:	GP39, CHI3-L1, YKL40, Chondrex, Chitinase 3-Like 1, Chondrocyte Protein YKL40, 39 kDa synovial protein
Application Details	
Application Notes:	Western blotting: 0.5-2 μg/mL Immunohistochemistry: 5-20 μg/mL Immunocytochemistry: 5-20 μg/mL Optimal working dilutions must be determined by end user.
Comment:	The thermal stability is described by the loss rate. The loss rate was determined by accelerated thermal degradation test, that is, incubate the protein at 37°C for 48h, and no obvious degradation and precipitation were observed. The loss rate is less than 5% within the expiration date under appropriate storage condition.
Restrictions:	For Research Use only


Handling

Format:	Liquid
Buffer:	0.01M PBS, pH 7.4, containing 0.05 % Proclin-300, 50 % glycerol.
Preservative:	ProClin
Precaution of Use:	This product contains ProClin: a POISONOUS AND HAZARDOUS SUBSTANCE which should be handled by trained staff only.
Storage:	4 °C,-20 °C
Storage Comment:	Store at 4°C for frequent use. Stored at -20°C in a manual defrost freezer for two year without detectable loss of activity. Avoid repeated freeze-thaw cycles.
Expiry Date:	24 months




Immunohistochemistry

Image 1. Detection of CHI3L1 in Mouse Liver Tissue using Polyclonal Antibody to Chitinase-3-like Protein 1 (CHI3L1)



Western Blotting

Image 2. Detection of CHI3L1 in Mouse Liver Tissue, 2: Mouse Lung Tissue,3:Mouse Spleen Tissue using Polyclonal Antibody to Chitinase-3-like Protein 1 (CHI3L1)



Western Blotting

Image 3. Detection of Recombinant GP39, Mouse using Polyclonal Antibody to Chitinase-3-like Protein 1 (CHI3L1)