antibodies.com

Datasheet for ABIN7439444 anti-IL31RA antibody (AA 205-456)

3 Images



Overview

Quantity:	100 µL
Target:	IL31RA
Binding Specificity:	AA 205-456
Reactivity:	Human
Host:	Rabbit
Clonality:	Polyclonal
Conjugate:	This IL31RA antibody is un-conjugated
Application:	Western Blotting (WB), Immunohistochemistry (IHC), Immunoprecipitation (IP), Immunocytochemistry (ICC)


Product Details


Purpose:	Polyclonal Antibody to Interleukin 31 Receptor A (IL31RA)
Immunogen:	Recombinant Interleukin 31 Receptor A (IL31RA) corresdonding to Val205~Gly456 with N- terminal His Tag
lsotype:	lgG
Specificity:	The antibody is a rabbit polyclonal antibody raised against IL31RA. It has been selected for its ability to recognize IL31RA in immunohistochemical staining and western blotting.
Purification:	Antigen-specific affinity chromatography followed by Protein A affinity chromatography
Target Details	

Target: IL31RA Order at www.antibodies-online.com | www.antikoerper-online.de | www.anticorps-enligne.fr | www.antibodies-online.cn

International: +49 (0)241 95 163 153 | USA & Canada: +1 877 302 8632 | support@antibodies-online.com Page 1/3 | Product datasheet for ABIN7439444 | 09/09/2023 | Copyright antibodies-online. All rights reserved.

Target Details	
Alternative Name:	Interleukin 31 Receptor A (IL31RA Products)
Background:	CRL, CRL3, GLM-R, GLMR, GPL, IL-31RA, ZcytoR17, •,Cytokine receptor-like 3, Gp130-like monocyte receptor
Application Details	
Application Notes:	Western blotting: 0.5-2 µg/mL Immunohistochemistry: 5-20 µg/mL Immunocytochemistry: 5-20 µg/mL Optimal working dilutions must be determined by end user.
Comment:	The thermal stability is described by the loss rate. The loss rate was determined by accelerated thermal degradation test, that is, incubate the protein at 37°C for 48h, and no obvious degradation and precipitation were observed. The loss rate is less than 5% within the expiration date under appropriate storage condition.
Restrictions:	For Research Use only
Handling	
Format:	Liquid
Buffer:	PBS, pH 7.4, containing 0.02 % Sodium azide, 50 % glycerol.
Preservative:	Sodium azide
Precaution of Use:	This product contains Sodium azide: a POISONOUS AND HAZARDOUS SUBSTANCE which should be handled by trained staff only.
Storage:	4 °C,-20 °C
Storage Comment:	Store at 4°C for frequent use. Stored at -20°C in a manual defrost freezer for two year without detectable loss of activity. Avoid repeated freeze-thaw cycles.
Expiry Date:	24 months



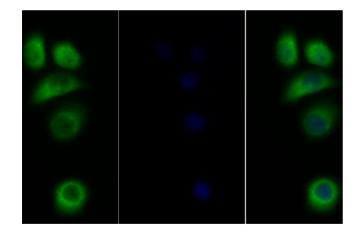


Western Blotting

Image 1. Detection of IL31RA in Human Liver lysate using Polyclonal Antibody to Interleukin 31 Receptor A (IL31RA)

Western Blotting

Image 2. Detection of Recombinant IL31RA, Human using Polyclonal Antibody to Interleukin 31 Receptor A (IL31RA)



Immunohistochemistry

Image 3. Detection of IL31RA in Human MCF7 cell using Polyclonal Antibody to Interleukin 31 Receptor A (IL31RA)

Order at www.antibodies-online.com | www.antikoerper-online.de | www.anticorps-enligne.fr | www.antibodies-online.cn International: +49 (0)241 95 163 153 | USA & Canada: +1 877 302 8632 | support@antibodies-online.com Page 3/3 | Product datasheet for ABIN7439444 | 09/09/2023 | Copyright antibodies-online. All rights reserved.