antibodies -online.com





anti-CILP antibody (AA 603-846)





Go to Product page

\sim			
	N/6	1//r	$I \cap V$

Quantity:	100 μL	
Target:	CILP	
Binding Specificity:	AA 603-846	
Reactivity:	Human	
Host:	Rabbit	
Clonality:	Polyclonal	
Conjugate:	This CILP antibody is un-conjugated	
Application:	Western Blotting (WB), Immunohistochemistry (IHC), Immunoprecipitation (IP), Immunocytochemistry (ICC)	

Product Details

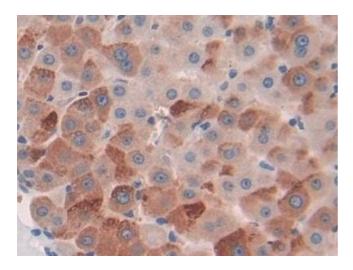
Purpose:	Polyclonal Antibody to Cartilage Intermediate Layer Protein (CILP)	
Immunogen:	Recombinant Cartilage Intermediate Layer Protein (CILP) corresdonding to Ile603~Ala846 with N-terminal His and GST Tag	
Isotype:	IgG	
Specificity:	The antibody is a rabbit polyclonal antibody raised against CILP. It has been selected for its ability to recognize CILP in immunohistochemical staining and western blotting.	
Purification:	Antigen-specific affinity chromatography followed by Protein A affinity chromatography	

Target Details

Target: CILP


Target Details

•		
Alternative Name:	Cartilage Intermediate Layer Protein (CILP Products)	
Background:	Nucleotide Pyrophosphohydrolase, Cartilage intermediate-layer protein	
Application Details		
Application Notes:	Western blotting: 0.5-2 μg/mL	
	Immunohistochemistry: 5-20 μg/mL	
	Immunocytochemistry: 5-20 μg/mL	
	Optimal working dilutions must be determined by end user.	
Comment:	The thermal stability is described by the loss rate. The loss rate was determined by accelerated	
	thermal degradation test, that is, incubate the protein at 37°C for 48h, and no obvious	
	degradation and precipitation were observed. The loss rate is less than 5% within the expiration	
	date under appropriate storage condition.	
Restrictions:	For Research Use only	
Handling		
Format:	Liquid	
Concentration:	0.23 mg/mL	
Buffer:	0.01M PBS, pH 7.4, containing 0.05 % Proclin-300, 50 % glycerol.	
Preservative:	ProClin	
Precaution of Use:	This product contains ProClin: a POISONOUS AND HAZARDOUS SUBSTANCE which should be	
	handled by trained staff only.	
Storage:	4 °C,-20 °C	
Storage Comment:	Store at 4°C for frequent use. Stored at -20°C in a manual defrost freezer for two year without	
	detectable loss of activity. Avoid repeated freeze-thaw cycles.	
Expiry Date:	24 months	



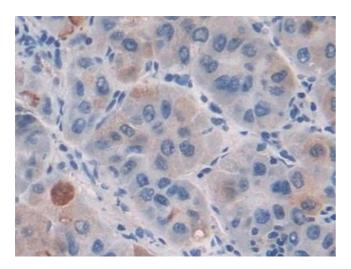
Immunohistochemistry

Image 1. Detection of CILP in Human Liver Tissue using Polyclonal Antibody to Cartilage Intermediate Layer Protein (CILP)



Western Blotting

Image 2. Detection of Recombinant CILP, Human using Polyclonal Antibody to Cartilage Intermediate Layer Protein (CILP)



Immunohistochemistry

Image 3. Detection of CILP in Human Liver cancer Tissue using Polyclonal Antibody to Cartilage Intermediate Layer Protein (CILP)

Please check the product details page for more images. Overall 4 images are available for ABIN7439468.