# antibodies - online.com







# anti-Fibulin 1 antibody (AA 127-243)



## **Images**



#### Overview

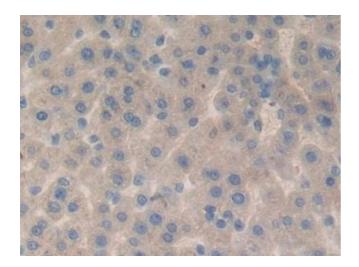
Quantity:	100 μL
Target:	Fibulin 1 (FBLN1)
Binding Specificity:	AA 127-243
Reactivity:	Rat
Host:	Rabbit
Clonality:	Polyclonal
Conjugate:	This Fibulin 1 antibody is un-conjugated
Application:	Western Blotting (WB), Immunohistochemistry (IHC), Immunoprecipitation (IP), Immunocytochemistry (ICC)

#### **Product Details**

Purpose:	Polyclonal Antibody to Fibulin 1 (FBLN1)
Immunogen:	Recombinant Fibulin 1 (FBLN1) corresdonding to Glu127~Arg243 (Accession # D3ZQ25) with N-terminal His and GST Tag
Isotype:	IgG
Specificity:	The antibody is a rabbit polyclonal antibody raised against FBLN1. It has been selected for its ability to recognize FBLN1 in immunohistochemical staining and western blotting.
Cross-Reactivity:	Human, Mouse
Purification:	Antigen-specific affinity chromatography followed by Protein A affinity chromatography


### **Target Details**

Target:	Fibulin 1 (FBLN1)
Alternative Name:	Fibulin 1 (FBLN1 Products)
Application Details	
Application Notes:	Western blotting: 0.5-2 μg/mL Immunohistochemistry: 5-20 μg/mL Immunocytochemistry: 5-
	20 μg/mL Optimal working dilutions must be determined by end user.
Comment:	The thermal stability is described by the loss rate. The loss rate was determined by accelerated
	thermal degradation test, that is, incubate the protein at 37°C for 48h, and no obvious
	degradation and precipitation were observed. The loss rate is less than 5% within the expiration
	date under appropriate storage condition.
Restrictions:	For Research Use only
Handling	
Format:	Liquid
Buffer:	0.01M PBS, pH 7.4, containing 0.05 % Proclin-300, 50 % glycerol.
Preservative:	ProClin
Precaution of Use:	This product contains ProClin: a POISONOUS AND HAZARDOUS SUBSTANCE which should be
	handled by trained staff only.
Storage:	4 °C,-20 °C
Storage Comment:	Store at 4°C for frequent use. Stored at -20°C in a manual defrost freezer for two year without
	detectable loss of activity. Avoid repeated freeze-thaw cycles.
Expiry Date:	24 months



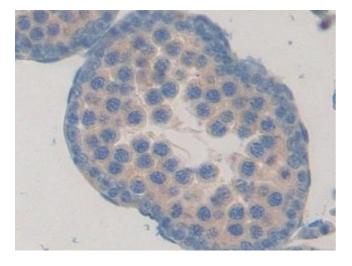
#### **Immunohistochemistry**

**Image 1.** Detection of FBLN1 in Rat Liver Tissue using Polyclonal Antibody to Fibulin 1 (FBLN1)



#### **Western Blotting**

**Image 2.** Detection of Recombinant FBLN1, Rat using Polyclonal Antibody to Fibulin 1 (FBLN1)



#### **Immunohistochemistry**

Image 3. Detection of FBLN1 in Rat Testis Tissue using Polyclonal Antibody to Fibulin 1 (FBLN1)

Please check the product details page for more images. Overall 5 images are available for ABIN7440179.