antibodies -online.com





anti-ANGPTL3 antibody (AA 22-281)



Images



Go to Product page

_					
U	V	er	VI	е	W

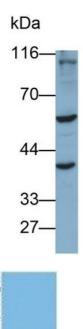
Quantity:	100 μL	
Target:	ANGPTL3	
Binding Specificity:	AA 22-281	
Reactivity:	Mouse	
Host:	Rabbit	
Clonality:	Polyclonal	
Conjugate:	This ANGPTL3 antibody is un-conjugated	
Application:	Western Blotting (WB), Immunohistochemistry (IHC), Immunoprecipitation (IP), Immunocytochemistry (ICC)	

Product Details

Purpose:	Polyclonal Antibody to Angiopoietin Like Protein 3 (ANGPTL3)	
Immunogen:	Recombinant Angiopoietin Like Protein 3 (ANGPTL3) corresdonding to Asp22~Pro281 with N-terminal His Tag	
Isotype:	IgG	
Specificity:	The antibody is a rabbit polyclonal antibody raised against ANGPTL3. It has been selected for its ability to recognize ANGPTL3 in immunohistochemical staining and western blotting.	
Cross-Reactivity:	Human	
Purification:	Antigen-specific affinity chromatography followed by Protein A affinity chromatography	


Target Details

Target:	ANGPTL3	
Alternative Name:	Angiopoietin Like Protein 3 (ANGPTL3 Products)	
Background:	ANGPT5, ANG-5, Angiopoietin 5, Angiopoietin-related protein 3	
Application Details		
Application Notes:	Western blotting: 0.5-5 μ g/mL Immunohistochemistry: 5-20 μ g/mL Immunocytochemistry: 5-20 μ g/mL Optimal working dilutions must be determined by end user.	
Comment:	The thermal stability is described by the loss rate. The loss rate was determined by accelerated thermal degradation test, that is, incubate the protein at 37°C for 48h, and no obvious degradation and precipitation were observed. The loss rate is less than 5% within the expiration date under appropriate storage condition.	
Restrictions:	For Research Use only	
Handling		
Format:	Liquid	
Buffer:	0.01M PBS, pH 7.4, containing 0.05 % Proclin-300, 50 % glycerol.	
Preservative:	ProClin	
Precaution of Use:	This product contains ProClin: a POISONOUS AND HAZARDOUS SUBSTANCE which should be handled by trained staff only.	
Storage:	4 °C,-20 °C	
Storage Comment:	Store at 4°C for frequent use. Stored at -20°C in a manual defrost freezer for two year without detectable loss of activity. Avoid repeated freeze-thaw cycles.	
Expiry Date:	24 months	



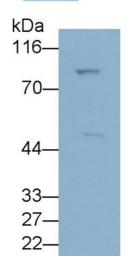
Western Blotting

Image 1. Detection of ANGPTL3 in Porcine Liver lysate using Polyclonal Antibody to Angiopoietin Like Protein 3 (ANGPTL3)



Western Blotting

Image 2. Detection of Recombinant ANGPTL3, Mouse usingPolyclonal Antibody to Angiopoietin Like Protein 3(ANGPTL3)



Western Blotting

Image 3. Detection of ANGPTL3 in HepG2 cell lysate using Polyclonal Antibody to Angiopoietin Like Protein 3 (ANGPTL3)