# antibodies -online.com





# anti-SERPINB6 antibody (AA 1-376)

8 Images



Go to Product page

### Overview

Quantity:	100 μL
Target:	SERPINB6
Binding Specificity:	AA 1-376
Reactivity:	Human
Host:	Rabbit
Clonality:	Polyclonal
Conjugate:	This SERPINB6 antibody is un-conjugated
Application:	Western Blotting (WB), Immunohistochemistry (IHC), Immunoprecipitation (IP), Immunocytochemistry (ICC)

# **Product Details**

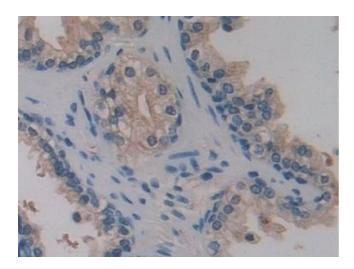
Target:

Purpose:	Polyclonal Antibody to Placental Thrombin Inhibitor (PTI)
Immunogen:	Recombinant Placental Thrombin Inhibitor (PTI) corresdonding to Met1~Pro376
Isotype:	IgG
Specificity:	The antibody is a rabbit polyclonal antibody raised against PTI. It has been selected for its ability to recognize PTI in immunohistochemical staining and western blotting.
Purification:	Antigen-specific affinity chromatography followed by Protein A affinity chromatography
Target Details	

SERPINB6


# **Target Details**

Alternative Name:	Placental Thrombin Inhibitor (SERPINB6 Products)
Background:	SERPINB6, CAP, PI6, SPI3, Serpin Peptidase Inhibitor Clade B Member 6, Cytoplasmic
	antiproteinase, Peptidase inhibitor 6
Application Details	
Application Notes:	Western blotting: 0.5-2 μg/mL
	Immunohistochemistry: 5-20 μg/mL
	Immunocytochemistry: 5-20 μg/mL
	Optimal working dilutions must be determined by end user.
Comment:	The thermal stability is described by the loss rate. The loss rate was determined by accelerated
	thermal degradation test, that is, incubate the protein at 37°C for 48h, and no obvious
	degradation and precipitation were observed. The loss rate is less than 5% within the expiration
	date under appropriate storage condition.
Restrictions:	For Research Use only
Handling	
Format:	Liquid
Buffer:	0.01M PBS, pH 7.4, containing 0.05 % Proclin-300, 50 % glycerol.
Preservative:	ProClin
Precaution of Use:	This product contains ProClin: a POISONOUS AND HAZARDOUS SUBSTANCE which should be
	handled by trained staff only.
Storage:	4 °C,-20 °C
Storage Comment:	Store at 4°C for frequent use. Stored at -20°C in a manual defrost freezer for two year without
	detectable loss of activity. Avoid repeated freeze-thaw cycles.
Expiry Date:	24 months




# **Immunohistochemistry**

Image 1. Detection of PTI in Human Prostate Tissue using Polyclonal Antibody to Placental Thrombin Inhibitor (PTI)



## **Western Blotting**

Image 2. Detection of PTI in Human Lung Tissue using Polyclonal Antibody to Placental Thrombin Inhibitor (PTI)



# **Western Blotting**

Image 3. Detection of Recombinant PTI, Human using Polyclonal Antibody to Placental Thrombin Inhibitor (PTI)

Please check the product details page for more images. Overall 8 images are available for ABIN7441031.