antibodies -online.com





anti-RGS6 antibody (AA 1-472)

3 Images



Go to Product page

Overview

Quantity:	100 μL
Target:	RGS6
Binding Specificity:	AA 1-472
Reactivity:	Rat
Host:	Rabbit
Clonality:	Polyclonal
Conjugate:	This RGS6 antibody is un-conjugated
Application:	Western Blotting (WB), Immunohistochemistry (IHC), Immunoprecipitation (IP), Immunocytochemistry (ICC)


Product Details

Purpose:	Polyclonal Antibody to Regulator Of G Protein Signaling 6 (RGS6)
Immunogen:	Recombinant Regulator Of G Protein Signaling 6 (RGS6) corresdonding to Met1~Ser472
Isotype:	IgG
Specificity:	The antibody is a rabbit polyclonal antibody raised against RGS6. It has been selected for its ability to recognize RGS6 in immunohistochemical staining and western blotting.
Cross-Reactivity:	Human, Mouse
Purification:	Antigen-specific affinity chromatography followed by Protein A affinity chromatography

Target Details

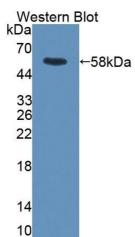
Target:	RGS6
Alternative Name:	Regulator Of G Protein Signaling 6 (RGS6 Products)
Background:	GAP, S914
Pathways:	Myometrial Relaxation and Contraction, Regulation of G-Protein Coupled Receptor Protein Signaling

rauiways.	Signaling
Application Details	
Application Notes:	Western blotting: 0.5-2 μg/mL
	1:500-2000 Immunohistochemistry: 5-20 μg/mL
	1:50-200 Immunocytochemistry: 5-20 μg/mL
	1:50-200 Optimal working dilutions must be determined by end user.
Comment:	The thermal stability is described by the loss rate. The loss rate was determined by accelerated
	thermal degradation test, that is, incubate the protein at 37°C for 48h, and no obvious
	degradation and precipitation were observed. The loss rate is less than 5% within the expiration
	date under appropriate storage condition.
Restrictions:	For Research Use only
Handling	
Format:	Liquid
Buffer:	0.01M PBS, pH 7.4, containing 0.05 % Proclin-300, 50 % glycerol.
Preservative:	ProClin
Precaution of Use:	This product contains ProClin: a POISONOUS AND HAZARDOUS SUBSTANCE which should be
	handled by trained staff only.
Storage:	4 °C,-20 °C
Storage Comment:	Store at 4°C for frequent use. Stored at -20°C in a manual defrost freezer for two year without
	detectable loss of activity. Avoid repeated freeze-thaw cycles.
Expiry Date:	24 months



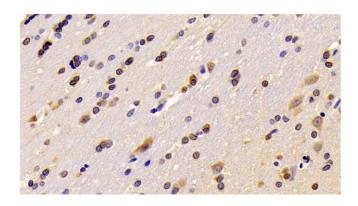
Western Blotting

Image 1. Detection of RGS6 in Rat Cerebrum lysate using Polyclonal Antibody to Regulator Of G Protein Signaling 6 (RGS6)



Western Blotting

Image 2. Detection of Recombinant RGS6, Rat using Polyclonal Antibody to Regulator Of G Protein Signaling 6 (RGS6)



Immunohistochemistry

Image 3. Detection of RGS6 in Rat Cerebrum Tissue using Polyclonal Antibody to Regulator Of G Protein Signaling 6 (RGS6)