antibodies -online.com









Go to Product page

Overview

Quantity:	100 μL
Target:	NCAM2
Binding Specificity:	AA 21-297
Reactivity:	Human
Host:	Rabbit
Clonality:	Polyclonal
Conjugate:	This NCAM2 antibody is un-conjugated
Application:	Western Blotting (WB), Immunohistochemistry (IHC), Immunoprecipitation (IP), Immunocytochemistry (ICC)

Product Details

Purpose:	Polyclonal Antibody to Neural Cell Adhesion Molecule 2 (NCAM2)
Immunogen:	Recombinant Neural Cell Adhesion Molecule 2 (NCAM2) corresdonding to Leu21~Gln297 with N-terminal His and GST Tag
Isotype:	IgG
Specificity:	The antibody is a rabbit polyclonal antibody raised against NCAM2. It has been selected for its ability to recognize NCAM2 in immunohistochemical staining and western blotting.
Cross-Reactivity:	Mouse, Pig, Rat
Purification:	Antigen-specific affinity chromatography followed by Protein A affinity chromatography

Target Details

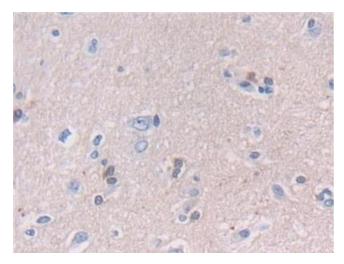
Target:	NCAM2
Alternative Name:	Neural Cell Adhesion Molecule 2 (NCAM2 Products)
Background:	NCAM21

Application Details

Application Notes:	Western blotting: 0.5-3 μg/mL
	Immunohistochemistry: 5-30 μg/mL
	Immunocytochemistry: 5-30 μg/mL
	Optimal working dilutions must be determined by end user.
Comment:	The thermal stability is described by the loss rate. The loss rate was determined by accelerated
	thermal degradation test, that is, incubate the protein at 37°C for 48h, and no obvious
	degradation and precipitation were observed. The loss rate is less than 5% within the expiration
	date under appropriate storage condition.
Restrictions:	For Research Use only

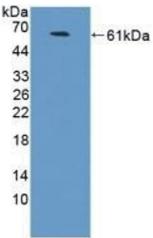
Handling

Format:	Liquid
Buffer:	PBS, pH 7.4, containing 0.02 % Sodium azide, 50 % glycerol.
Preservative:	Sodium azide
Precaution of Use:	This product contains Sodium azide: a POISONOUS AND HAZARDOUS SUBSTANCE which should be handled by trained staff only.
Storage:	4 °C,-20 °C
Storage Comment:	Store at 4°C for frequent use. Stored at -20°C in a manual defrost freezer for two year without detectable loss of activity. Avoid repeated freeze-thaw cycles.
Expiry Date:	24 months



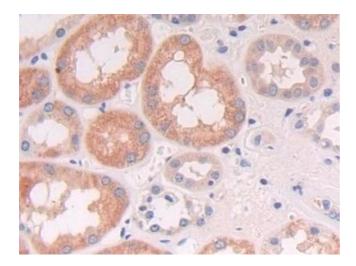
Immunohistochemistry

Image 1. Detection of NCAM2 in Human Cerebrum Tissue using Polyclonal Antibody to Neural Cell Adhesion Molecule 2 (NCAM2)



Western Blotting

Image 2. Detection of Recombinant NCAM2, Human using Polyclonal Antibody to Neural Cell Adhesion Molecule 2 (NCAM2)



Immunohistochemistry

Image 3. Detection of NCAM2 in Human Kidney Tissue using Polyclonal Antibody to Neural Cell Adhesion Molecule 2 (NCAM2)