antibodies -online.com





anti-Thimet Oligopeptidase 1 antibody (AA 451-597)





Go to Product page

Overview

Quantity:	100 μL
Target:	Thimet Oligopeptidase 1 (THOP1)
Binding Specificity:	AA 451-597
Reactivity:	Human
Host:	Rabbit
Clonality:	Polyclonal
Conjugate:	This Thimet Oligopeptidase 1 antibody is un-conjugated
Application:	Western Blotting (WB), Immunohistochemistry (IHC), Immunoprecipitation (IP), Immunocytochemistry (ICC)

Product Details

Purpose:	Polyclonal Antibody to Thimet Oligopeptidase 1 (THOP1)
Immunogen:	Recombinant Thimet Oligopeptidase 1 (THOP1) corresdonding to Asn451~Thr597 (Accession # P52888)
Isotype:	IgG
Specificity:	The antibody is a rabbit polyclonal antibody raised against THOP1. It has been selected for its ability to recognize THOP1 in immunohistochemical staining and western blotting.
Cross-Reactivity:	Mouse, Pig, Rat
Purification:	Antigen-specific affinity chromatography followed by Protein A affinity chromatography

Target Details


Target:	Thimet Oligopeptidase 1 (THOP1)
Alternative Name:	Thimet Oligopeptidase 1 (THOP1 Products)
Background:	EP24.15, MEPD_HUMAN, MP78, Endopeptidase 24.15

Application Details

Application Notes:	Western blotting: 0.5-2 μg/mL
	1:200-800 Immunohistochemistry: 5-20 μg/mL
	1:20-80 Immunocytochemistry: 5-20 μg/mL
	1:20-80 Optimal working dilutions must be determined by end user.
Comment:	The thermal stability is described by the loss rate. The loss rate was determined by accelerated
	thermal degradation test, that is, incubate the protein at 37°C for 48h, and no obvious
	degradation and precipitation were observed. The loss rate is less than 5% within the expiration
	date under appropriate storage condition.
Restrictions:	For Research Use only


Handling

Format:	Liquid
Buffer:	PBS, pH 7.4, containing 0.02 % Sodium azide, 50 % glycerol.
Preservative:	Sodium azide
Precaution of Use:	This product contains Sodium azide: a POISONOUS AND HAZARDOUS SUBSTANCE which should be handled by trained staff only.
Storage:	4 °C,-20 °C
Storage Comment:	Store at 4°C for frequent use. Stored at -20°C in a manual defrost freezer for two year without detectable loss of activity. Avoid repeated freeze-thaw cycles.
Expiry Date:	24 months



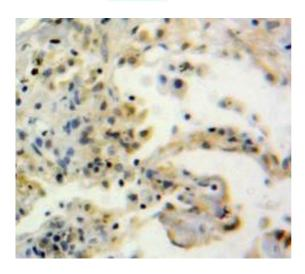
Western Blotting

Image 1. Detection of THOP1 in Porcine Liver lysate using Polyclonal Antibody to Thimet Oligopeptidase 1 (THOP1)



Western Blotting

Image 2. Detection of Recombinant THOP1, Human using Polyclonal Antibody to Thimet Oligopeptidase 1 (THOP1)



Immunohistochemistry

Image 3. #VALUE!

Please check the product details page for more images. Overall 4 images are available for ABIN7441430.