# antibodies -online.com







**Images** 



Go to Product page

_					
U	V	er	VI	е	W

Quantity:	100 μL	
Target:	PC	
Binding Specificity:	AA 36-486	
Reactivity:	Human	
Host:	Rabbit	
Clonality:	Polyclonal	
Conjugate:	This PC antibody is un-conjugated	
Application:	Western Blotting (WB), Immunohistochemistry (IHC), Immunoprecipitation (IP), Immunocytochemistry (ICC)	

# **Product Details**


Purpose:	Polyclonal Antibody to Pyruvate Carboxylase (PC)	
Immunogen:	Recombinant Pyruvate Carboxylase (PC) corresdonding to Pro36~Glu486 with N-terminal His Tag	
Isotype:	IgG	
Specificity:	The antibody is a rabbit polyclonal antibody raised against PC. It has been selected for its ability to recognize PC in immunohistochemical staining and western blotting.	
Cross-Reactivity:	Mouse, Pig, Rat	
Purification:	Antigen-specific affinity chromatography followed by Protein A affinity chromatography	

# **Target Details**

Target:	PC
Alternative Name:	Pyruvate Carboxylase (PC Products)
Background:	PCB

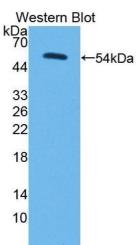
Application Details	
Application Notes:	Western blotting: 0.5-2 μg/mL
	1:420-1700 Immunohistochemistry: 5-20 μg/mL
	1:42-170 Immunocytochemistry: 5-20 µg/mL
	1:42-170 Optimal working dilutions must be determined by end user.
Comment:	The thermal stability is described by the loss rate. The loss rate was determined by accelerated thermal degradation test, that is, incubate the protein at 37°C for 48h, and no obvious degradation and precipitation were observed. The loss rate is less than 5% within the expiration date under appropriate storage condition.
Restrictions:	For Research Use only
Handling	
Format:	Liquid

Format:	Liquid	
Buffer:	PBS, pH 7.4, containing 0.02 % Sodium azide, 50 % glycerol.	
Preservative:	Sodium azide	
Precaution of Use:	This product contains Sodium azide: a POISONOUS AND HAZARDOUS SUBSTANCE which should be handled by trained staff only.	
Storage:	4 °C,-20 °C	
Storage Comment:	Store at 4°C for frequent use. Stored at -20°C in a manual defrost freezer for two year without detectable loss of activity. Avoid repeated freeze-thaw cycles.	
Expiry Date:	24 months	



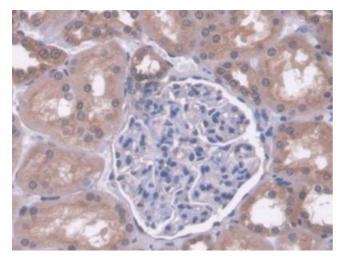
# **Western Blotting**

**Image 1.** Detection of PC in Porcine Liver lysate using Polyclonal Antibody to Pyruvate Carboxylase (PC)



## **Western Blotting**

Image 2. Detection of Recombinant PC, Human using Polyclonal Antibody to Pyruvate Carboxylase (PC)



# **Immunohistochemistry**

Image 3. Detection of PC in Human Kidney Tissue using Polyclonal Antibody to Pyruvate Carboxylase (PC)

Please check the product details page for more images. Overall 6 images are available for ABIN7441475.