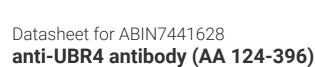
antibodies -online.com









Overview

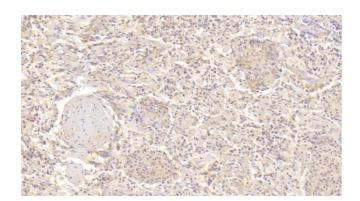
Quantity:	100 μL
Target:	UBR4
Binding Specificity:	AA 124-396
Reactivity:	Human
Host:	Rabbit
Clonality:	Polyclonal
Conjugate:	This UBR4 antibody is un-conjugated
Application:	Western Blotting (WB), Immunohistochemistry (IHC), Immunoprecipitation (IP), Immunocytochemistry (ICC)

Product Details

Purpose:	Polyclonal Antibody to Ubiquitin Protein Ligase E3 Component N-Recognin 4 (UBR4)
Immunogen:	Recombinant Ubiquitin Protein Ligase E3 Component N-Recognin 4 (UBR4) corresdonding to Val124~Arg396
Isotype:	IgG
Specificity:	The antibody is a rabbit polyclonal antibody raised against UBR4. It has been selected for its ability to recognize UBR4 in immunohistochemical staining and western blotting.
Cross-Reactivity:	Mouse, Pig, Rat
Purification:	Antigen-specific affinity chromatography followed by Protein A affinity chromatography


Target Details

Target:	UBR4
Alternative Name:	Ubiquitin Protein Ligase E3 Component N-Recognin 4 (UBR4 Products)
Background:	RBAF600, p600, ZUBR1, Zinc Finger, UBR1 Type 1, N-recognin-4, 600 kDa retinoblastoma
	protein-associated factor, Retinoblastoma-associated factor of 600 kDa
Application Details	
Application Notes:	Western blotting: 0.5-2 μg/mL
	Immunohistochemistry: 5-20 μg/mL
	Immunocytochemistry: 5-20 μg/mL
	Optimal working dilutions must be determined by end user.
Comment:	The thermal stability is described by the loss rate. The loss rate was determined by accelerated
	thermal degradation test, that is, incubate the protein at 37°C for 48h, and no obvious
	degradation and precipitation were observed. The loss rate is less than 5% within the expiration
	date under appropriate storage condition.
Restrictions:	For Research Use only
Handling	
Format:	Liquid
Buffer:	PBS, pH 7.4, containing 0.02 % Sodium azide, 50 % glycerol.
Preservative:	Sodium azide
Precaution of Use:	This product contains Sodium azide: a POISONOUS AND HAZARDOUS SUBSTANCE which
	should be handled by trained staff only.
Storage:	4 °C,-20 °C
Storage Comment:	Store at 4°C for frequent use. Stored at -20°C in a manual defrost freezer for two year without
	detectable loss of activity. Avoid repeated freeze-thaw cycles.
Expiry Date:	24 months



Immunohistochemistry

Image 1. Detection of UBR4 in Human Spleen Tissue using Polyclonal Antibody to Ubiquitin Protein Ligase E3 Component N-Recognin 4 (UBR4)



Western Blotting

Image 2. Detection of Recombinant UBR4, Human using Polyclonal Antibody to Ubiquitin Protein Ligase E3 Component N-Recognin 4 (UBR4)