antibodies.com

Datasheet for ABIN7441958 anti-FLNC antibody (AA 17-259)

/ Images



Overview

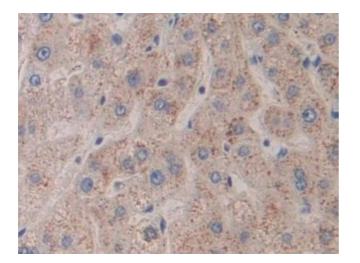
Quantity:	100 µL
Target:	FLNC
Binding Specificity:	AA 17-259
Reactivity:	Human
Host:	Rabbit
Clonality:	Polyclonal
Conjugate:	This FLNC antibody is un-conjugated
Application:	Western Blotting (WB), Immunohistochemistry (IHC), Immunoprecipitation (IP), Immunocytochemistry (ICC)


Product Details

Purpose:	Polyclonal Antibody to Filamin C Gamma (FLNC)
Immunogen:	Recombinant Filamin C Gamma (FLNC) corresdonding to Glu17~Lys259 (Accession # Q14315)
lsotype:	IgG
Specificity:	The antibody is a rabbit polyclonal antibody raised against FLNC. It has been selected for its ability to recognize FLNC in immunohistochemical staining and western blotting.
Purification:	Antigen-specific affinity chromatography followed by Protein A affinity chromatography
Target Details	
Target:	FLNC

Order at www.antibodies-online.com | www.antikoerper-online.de | www.anticorps-enligne.fr | www.antibodies-online.cn International: +49 (0)241 95 163 153 | USA & Canada: +1 877 302 8632 | support@antibodies-online.com Page 1/3 | Product datasheet for ABIN7441958 | 09/09/2023 | Copyright antibodies-online. All rights reserved.

Target Details	
Alternative Name:	Filamin C Gamma (FLNC Products)
Background:	ABP-280, ABP280A, ABPA, ABPL, FLN2, Actin Binding Protein 280, ABP-280-like protein, Actin- binding-like protein, Filamin-2
Application Details	
Application Notes:	Western blotting: 0.5-2 µg/mL Immunohistochemistry: 5-20 µg/mL Immunocytochemistry: 5-20 µg/mL Optimal working dilutions must be determined by end user.
Comment:	The thermal stability is described by the loss rate. The loss rate was determined by accelerated thermal degradation test, that is, incubate the protein at 37°C for 48h, and no obvious degradation and precipitation were observed. The loss rate is less than 5% within the expiration date under appropriate storage condition.
Restrictions:	For Research Use only
Handling	
Format:	Liquid
Buffer:	PBS, pH 7.4, containing 0.02 % Sodium azide, 50 % glycerol.
Preservative:	Sodium azide
Precaution of Use:	This product contains Sodium azide: a POISONOUS AND HAZARDOUS SUBSTANCE which should be handled by trained staff only.
Storage:	4 °C,-20 °C
Storage Comment:	Store at 4°C for frequent use. Stored at -20°C in a manual defrost freezer for two year without detectable loss of activity. Avoid repeated freeze-thaw cycles.
Expiry Date:	24 months



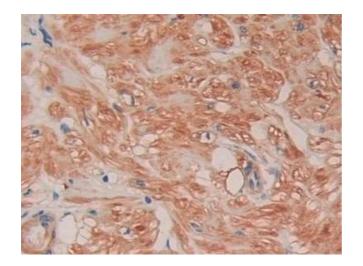


Immunohistochemistry

Image 1. Detection of FLNC in Human Liver Tissue using Polyclonal Antibody to Filamin C Gamma (FLNC)

Western Blotting

Image 2. Detection of Recombinant FLNC, Human using Polyclonal Antibody to Filamin C Gamma (FLNC)



Immunohistochemistry

Image 3. Detection of FLNC in Human Prostate Tissue using Polyclonal Antibody to Filamin C Gamma (FLNC)

Please check the product details page for more images. Overall 7 images are available for ABIN7441958.

Order at www.antibodies-online.com | www.antikoerper-online.de | www.anticorps-enligne.fr | www.antibodies-online.cn International: +49 (0)241 95 163 153 | USA & Canada: +1 877 302 8632 | support@antibodies-online.com Page 3/3 | Product datasheet for ABIN7441958 | 09/09/2023 | Copyright antibodies-online. All rights reserved.