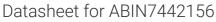
antibodies -online.com





anti-D2HGDH antibody (AA 56-232)

10 Images



Go to Product page

Overview

Quantity:	100 μL
Target:	D2HGDH
Binding Specificity:	AA 56-232
Reactivity:	Human
Host:	Rabbit
Clonality:	Polyclonal
Conjugate:	This D2HGDH antibody is un-conjugated
Application:	Western Blotting (WB), Immunohistochemistry (IHC), Immunoprecipitation (IP), Immunocytochemistry (ICC)

Product Details

Purpose:	Polyclonal Antibody to D2-Hydroxyglutarate Dehydrogenase (D2HGDH)
Immunogen:	Recombinant D2-Hydroxyglutarate Dehydrogenase (D2HGDH) corresdonding to Arg56~Asp232 with N-terminal His Tag
Isotype:	IgG
Specificity:	The antibody is a rabbit polyclonal antibody raised against D2HGDH. It has been selected for its ability to recognize D2HGDH in immunohistochemical staining and western blotting.
Cross-Reactivity:	Rat
Purification:	Antigen-specific affinity chromatography followed by Protein A affinity chromatography

Target Details


Target:	D2HGDH
Alternative Name:	D2-Hydroxyglutarate Dehydrogenase (D2HGDH Products)
Background:	D2HGD

Application Details

Application Notes:	Western blotting: 0.5-2 μg/mL
	Immunohistochemistry: 5-20 μg/mL
	Immunocytochemistry: 5-20 μg/mL
	Optimal working dilutions must be determined by end user.
Comment:	The thermal stability is described by the loss rate. The loss rate was determined by accelerated
	thermal degradation test, that is, incubate the protein at 37°C for 48h, and no obvious
	degradation and precipitation were observed. The loss rate is less than 5% within the expiration
	date under appropriate storage condition.
Restrictions:	For Research Use only


Handling

Format:	Liquid
Buffer:	PBS, pH 7.4, containing 0.02 % Sodium azide, 50 % glycerol.
Preservative:	Sodium azide
Precaution of Use:	This product contains Sodium azide: a POISONOUS AND HAZARDOUS SUBSTANCE which should be handled by trained staff only.
Storage:	4 °C,-20 °C
Storage Comment:	Store at 4°C for frequent use. Stored at -20°C in a manual defrost freezer for two year without detectable loss of activity. Avoid repeated freeze-thaw cycles.
Expiry Date:	24 months



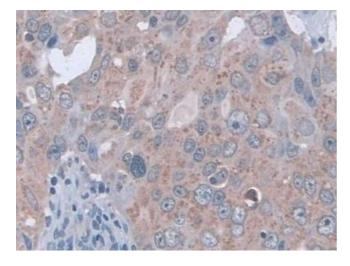
Western Blotting

Image 1. Detection of D2HGDH in Rat Liver lysate using Polyclonal Antibody to D2-Hydroxyglutarate Dehydrogenase (D2HGDH)



Western Blotting

Image 2. Detection of Recombinant D2HGDH, Human using Polyclonal Antibody to D2-Hydroxyglutarate Dehydrogenase (D2HGDH)



Immunohistochemistry

Image 3. Detection of D2HGDH in Human Breast cancer Tissue using Polyclonal Antibody to D2-Hydroxyglutarate Dehydrogenase (D2HGDH)

Please check the product details page for more images. Overall 10 images are available for ABIN7442156.