antibodies - online.com







anti-GATA4 antibody (AA 201-442)

Images



Overview

Quantity:	100 μL
Target:	GATA4
Binding Specificity:	AA 201-442
Reactivity:	Human
Host:	Rabbit
Clonality:	Polyclonal
Conjugate:	This GATA4 antibody is un-conjugated
Application:	Western Blotting (WB), Immunohistochemistry (IHC), Immunocytochemistry (ICC), Immunoprecipitation (IP)


Product Details

Purpose:	Polyclonal Antibody to GATA Binding Protein 4 (GATA4)
Immunogen:	Recombinant GATA Binding Protein 4 (GATA4) corresdonding to Arg201~Ala442 with N-terminal His Tag
Isotype:	IgG
Specificity:	The antibody is a rabbit polyclonal antibody raised against GATA4. It has been selected for its ability to recognize GATA4 in immunohistochemical staining and western blotting.
Cross-Reactivity:	Mouse, Pig
Purification:	Antigen-specific affinity chromatography followed by Protein A affinity chromatography

Target Details	
Target:	GATA4
Alternative Name:	GATA Binding Protein 4 (GATA4 Products)
Background:	Transcription factor GATA-4
Pathways:	Peptide Hormone Metabolism, Carbohydrate Homeostasis
Application Details	
Application Notes:	Western blotting: 0.5-2 μg/mL Immunohistochemistry: 5-20 μg/mL Immunocytochemistry: 5-20 μg/mL Optimal working dilutions must be determined by end user.
Comment:	The thermal stability is described by the loss rate. The loss rate was determined by accelerated thermal degradation test, that is, incubate the protein at 37°C for 48h, and no obvious degradation and precipitation were observed. The loss rate is less than 5% within the expiration date under appropriate storage condition.
Restrictions:	For Research Use only


Handling

Format:	Liquid
Buffer:	0.01M PBS, pH 7.4, containing 0.05 % Proclin-300, 50 % glycerol.
Preservative:	ProClin
Precaution of Use:	This product contains ProClin: a POISONOUS AND HAZARDOUS SUBSTANCE which should be handled by trained staff only.
Storage:	4 °C,-20 °C
Storage Comment:	Store at 4°C for frequent use. Stored at -20°C in a manual defrost freezer for two year without detectable loss of activity. Avoid repeated freeze-thaw cycles.
Expiry Date:	24 months



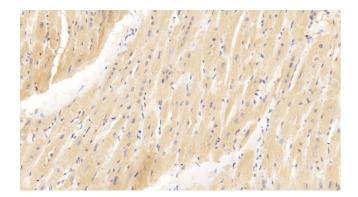
Western Blotting

Image 1. Detection of GATA4 in Mouse Heart lysate using Polyclonal Antibody to GATA Binding Protein 4 (GATA4)



Western Blotting

Image 2. Detection of Recombinant GATA4, Human using Polyclonal Antibody to GATA Binding Protein 4 (GATA4)



Immunohistochemistry

Image 3. Detection of GATA4 in Human Cardiac Muscle Tissue using Polyclonal Antibody to GATA Binding Protein 4 (GATA4)