antibodies - online.com









Images



\sim				
	$ V \cap$	r\/I	19	٨

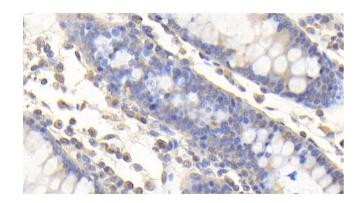
Quantity:	100 μL	
Target:	VWA2 (vWA2)	
Binding Specificity:	AA 457-708	
Reactivity:	Human	
Host:	Rabbit	
Clonality:	Polyclonal	
Conjugate:	This VWA2 antibody is un-conjugated	
Application:	Western Blotting (WB), Immunohistochemistry (IHC), Immunoprecipitation (IP), Immunocytochemistry (ICC)	

Product Details

Purpose:	Polyclonal Antibody to Von Willebrand Factor A Domain Containing Protein 2 (vWA2)	
Immunogen:	Recombinant Von Willebrand Factor A Domain Containing Protein 2 (vWA2) corresdonding to Ser457~Gly708 with N-terminal His Tag	
Isotype:	IgG	
Specificity:	The antibody is a rabbit polyclonal antibody raised against vWA2. It has been selected for its ability to recognize vWA2 in immunohistochemical staining and western blotting.	
Cross-Reactivity:	Pig	
Purification:	Antigen-specific affinity chromatography followed by Protein A affinity chromatography	

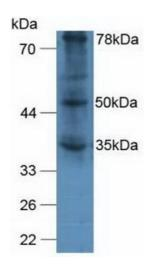
Target Details

9 - 1 - 1 - 1 - 1 - 1		
Target:	VWA2 (vWA2)	
Alternative Name:	Von Willebrand Factor A Domain Containing Protein 2 (vWA2 Products)	
Background:	AMACO, VWFA2, CCSP-2, A Domain-Containing Protein Similar To Matrilin And Collagen, Colon cancer secreted protein 2	
Application Details		
Application Notes:	Western blotting: 0.5-2 μg/mL	
	Immunohistochemistry: 5-20 μg/mL	
	Immunocytochemistry: 5-20 μg/mL	
	Optimal working dilutions must be determined by end user.	
Comment:	The thermal stability is described by the loss rate. The loss rate was determined by accelerated	
	thermal degradation test, that is, incubate the protein at 37°C for 48h, and no obvious	
	degradation and precipitation were observed. The loss rate is less than 5% within the expiration	
	date under appropriate storage condition.	
Restrictions:	For Research Use only	
Handling		
Format:	Liquid	
Buffer:	0.01M PBS, pH 7.4, containing 0.05 % Proclin-300, 50 % glycerol.	
Preservative:	ProClin	
Precaution of Use:	This product contains ProClin: a POISONOUS AND HAZARDOUS SUBSTANCE which should be	
	handled by trained staff only.	
Storage:	4 °C,-20 °C	
Storage Comment:	Store at 4°C for frequent use. Stored at -20°C in a manual defrost freezer for two year without	
	detectable loss of activity. Avoid repeated freeze-thaw cycles.	
Expiry Date:	24 months	




Immunohistochemistry

Image 1. Detection of vWA2 in Human Colon Tissue using Polyclonal Antibody to Von Willebrand Factor A Domain Containing Protein 2 (vWA2)



Western Blotting

Image 2. Detection of vWA2 in Human A375 Cells using Polyclonal Antibody to Von Willebrand Factor A Domain Containing Protein 2 (vWA2)



Western Blotting

Image 3. Detection of Recombinant vWA2, Human using Polyclonal Antibody to Von Willebrand Factor A Domain Containing Protein 2 (vWA2)