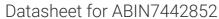
# antibodies -online.com





# anti-SCGB3A1 antibody (AA 21-104)

3 Images



# Overview


Quantity:	100 μL
Target:	SCGB3A1
Binding Specificity:	AA 21-104
Reactivity:	Human
Host:	Rabbit
Clonality:	Polyclonal
Conjugate:	This SCGB3A1 antibody is un-conjugated
Application:	Western Blotting (WB), Immunohistochemistry (IHC), Immunoprecipitation (IP), Immunocytochemistry (ICC)

# **Product Details**

Purpose:	Polyclonal Antibody to Secretoglobin Family 3A, Member 1 (SCGB3A1)
Immunogen:	Recombinant Secretoglobin Family 3A, Member 1 (SCGB3A1) corresdonding to Phe21~Gly104 (Accession # Q96QR1) with N-terminal His and GST Tag
Isotype:	IgG
Specificity:	The antibody is a rabbit polyclonal antibody raised against SCGB3A1. It has been selected for its ability to recognize SCGB3A1 in immunohistochemical staining and western blotting.
Cross-Reactivity:	Pig
Purification:	Antigen-specific affinity chromatography followed by Protein A affinity chromatography


# **Target Details**

SCGB3A1
Secretoglobin Family 3A, Member 1 (SCGB3A1 Products)
HIN1, HIN-1, LU105, PnSP-2, UGRP2, Cytokine High In Normal-1, Pneumo Secretory Protein 2,
High in normal 1, Uteroglobin-related protein 2
Western blotting: 0.5-2 μg/mL
Immunohistochemistry: 5-20 μg/mL
Immunocytochemistry: 5-20 μg/mL
Optimal working dilutions must be determined by end user.
The thermal stability is described by the loss rate. The loss rate was determined by accelerated
thermal degradation test, that is, incubate the protein at 37°C for 48h, and no obvious
degradation and precipitation were observed. The loss rate is less than 5% within the expiration
date under appropriate storage condition.
For Research Use only
Liquid
0.01M PBS, pH 7.4, containing 0.05 % Proclin-300, 50 % glycerol.
ProClin
This product contains ProClin: a POISONOUS AND HAZARDOUS SUBSTANCE which should be
handled by trained staff only.
4 °C,-20 °C
Store at 4°C for frequent use. Stored at -20°C in a manual defrost freezer for two year without
detectable loss of activity. Avoid repeated freeze-thaw cycles.



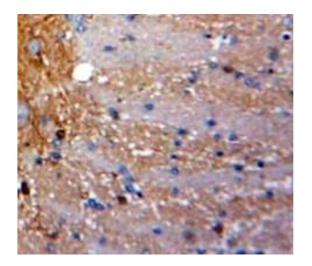
# **Western Blotting**

**Image 1.** Detection of SCGB3A1 in Porcine Lung lysate using Polyclonal Antibody to Secretoglobin Family 3A, Member 1 (SCGB3A1)



### **Western Blotting**

**Image 2.** Detection of Recombinant SCGB3A1, Human using Polyclonal Antibody to Secretoglobin Family 3A, Member 1 (SCGB3A1)



# **Immunohistochemistry**

Image 3. #VALUE!