# antibodies - online.com







## anti-CD6 antibody (AA 30-204)





#### Overview

Quantity:	100 μL
Target:	CD6
Binding Specificity:	AA 30-204
Reactivity:	Mouse
Host:	Rabbit
Clonality:	Polyclonal
Conjugate:	This CD6 antibody is un-conjugated
Application:	Western Blotting (WB), Immunohistochemistry (IHC), Immunoprecipitation (IP), Immunocytochemistry (ICC)

#### **Product Details**

Purpose:	Polyclonal Antibody to Cluster Of Differentiation 6 (CD6)
Immunogen:	Recombinant Cluster Of Differentiation 6 (CD6) corresdonding to Gly30~Gly204 (Accession # Q61003)
Isotype:	IgG
Specificity:	The antibody is a rabbit polyclonal antibody raised against CD6. It has been selected for its ability to recognize CD6 in immunohistochemical staining and western blotting.
Cross-Reactivity:	Human, Mouse
Purification:	Antigen-specific affinity chromatography followed by Protein A affinity chromatography

## **Target Details**


Target:	CD6
Alternative Name:	CD6 (CD6 Products)
Background:	TP120, T12, T-cell differentiation antigen CD6

## **Application Details**

Application Notes:	Western blotting: 0.5-5 μg/mL
	Immunohistochemistry: 5-50 μg/mL
	Immunocytochemistry: 5-50 μg/mL
	Optimal working dilutions must be determined by end user.
Comment:	The thermal stability is described by the loss rate. The loss rate was determined by accelerated
	thermal degradation test, that is, incubate the protein at 37°C for 48h, and no obvious
	degradation and precipitation were observed. The loss rate is less than 5% within the expiration
	date under appropriate storage condition.
Restrictions:	For Research Use only

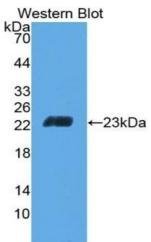
## Handling

Format:	Liquid
Buffer:	PBS, pH 7.4, containing 0.02 % Sodium azide, 50 % glycerol.
Preservative:	Sodium azide
Precaution of Use:	This product contains Sodium azide: a POISONOUS AND HAZARDOUS SUBSTANCE which should be handled by trained staff only.
Storage:	4 °C,-20 °C
Storage Comment:	Store at 4°C for frequent use. Stored at -20°C in a manual defrost freezer for two year without detectable loss of activity. Avoid repeated freeze-thaw cycles.
Expiry Date:	24 months



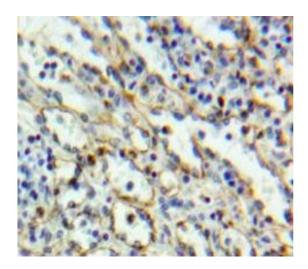
#### **Western Blotting**

**Image 1.** Detection of CD6 in Mouse Lymph node lysate using Polyclonal Antibody to Cluster Of Differentiation 6 (CD6)



#### **Western Blotting**

Image 2. Detection of Recombinant CD6, Mouse using Polyclonal Antibody to Cluster Of Differentiation 6 (CD6)



### **Immunohistochemistry**

Image 3. #VALUE!

Please check the product details page for more images. Overall 4 images are available for ABIN7442975.