antibodies -online.com







Images



Overview

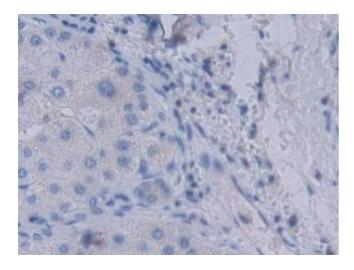
Quantity:	100 μL
Target:	YARS (Yars)
Binding Specificity:	AA 2-528
Reactivity:	Human
Host:	Rabbit
Clonality:	Polyclonal
Conjugate:	This YARS antibody is un-conjugated
Application:	Western Blotting (WB), Immunohistochemistry (IHC), Immunoprecipitation (IP), Immunocytochemistry (ICC)

Product Details

Purpose:	Polyclonal Antibody to Tyrosyl tRNA Synthetase (YARS)
Immunogen:	Recombinant Tyrosyl tRNA Synthetase (YARS) corresdonding to Gly2~Ser528
Isotype:	IgG
Specificity:	The antibody is a rabbit polyclonal antibody raised against YARS. It has been selected for its ability to recognize YARS in immunohistochemical staining and western blotting.
Cross-Reactivity:	Mouse, Rat
Purification:	Antigen-specific affinity chromatography followed by Protein A affinity chromatography


Target Details

YARS (Yars)
Tyrosyl tRNA Synthetase (Yars Products)
CMTDIC, TYRRS, YRS, YTS, Tyrosine tRNA Ligase 1,Cytoplasmic
Western blotting: 0.5-2 μg/mL Immunocytochemistry in formalin fixed cells: 5-20 μg/mL
Immunohistochemistry in formalin fixed frozen section: 5-20 μg/mL Immunohistochemistry in
paraffin section: 5-20 μg/mL Enzyme-linked Immunosorbent Assay: 0.05-2 μg/mL Optimal
working dilutions must be determined by end user.
The thermal stability is described by the loss rate. The loss rate was determined by accelerated
thermal degradation test, that is, incubate the protein at 37°C for 48h, and no obvious
degradation and precipitation were observed. The loss rate is less than 5% within the expiration
date under appropriate storage condition.
For Research Use only
Liquid
0.01M PBS, pH 7.4, containing 0.05 % Proclin-300, 50 % glycerol.
ProClin
This product contains ProClin: a POISONOUS AND HAZARDOUS SUBSTANCE which should be
handled by trained staff only.
4 °C,-20 °C
Store at 4°C for frequent use. Stored at -20°C in a manual defrost freezer for two year without
detectable loss of activity. Avoid repeated freeze-thaw cycles.



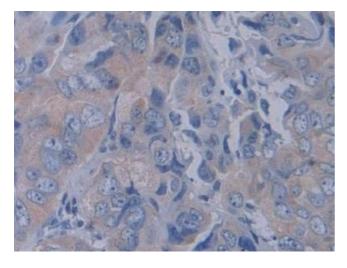
Immunohistochemistry

Image 1. Detection of YARS in Human Liver cancer Tissue using Polyclonal Antibody to Tyrosyl tRNA Synthetase (YARS)



Western Blotting

Image 2. Detection of Recombinant YARS, Human using Polyclonal Antibody to Tyrosyl tRNA Synthetase (YARS)



Immunohistochemistry

Image 3. Detection of YARS in Human Breast cancer Tissue using Polyclonal Antibody to Tyrosyl tRNA Synthetase (YARS)

Please check the product details page for more images. Overall 7 images are available for ABIN7443434.