antibodies -online.com







anti-NEXN antibody (AA 421-607)



Images



\sim	
()\/△	rview
\cup	1 410 44

Quantity:	100 μL
Target:	NEXN
Binding Specificity:	AA 421-607
Reactivity:	Mouse
Host:	Rabbit
Clonality:	Polyclonal
Conjugate:	This NEXN antibody is un-conjugated
Application:	Western Blotting (WB), Immunoprecipitation (IP), Immunohistochemistry (IHC), Immunocytochemistry (ICC)


Product Details

Purpose:	Polyclonal Antibody to Nexilin (NEXN)
Immunogen:	Recombinant Nexilin (NEXN) corresdonding to His421~Tyr607 with N-terminal His and GST Tag
Isotype:	IgG
Specificity:	The antibody is a rabbit polyclonal antibody raised against NEXN. It has been selected for its ability to recognize NEXN in immunohistochemical staining and western blotting.
Purification:	Antigen-specific affinity chromatography followed by Protein A affinity chromatography

Target Details


Target Details

Alternative Name:	Nexilin (NEXN Products)
Background:	NELIN, F Actin Binding Protein
Application Details	
Application Notes:	Western blotting: 0.5-3 μg/mL
	Immunohistochemistry: 5-30 μg/mL
	Immunocytochemistry: 5-30 μg/mL
	Optimal working dilutions must be determined by end user.
Comment:	The thermal stability is described by the loss rate. The loss rate was determined by accelerated
	thermal degradation test, that is, incubate the protein at 37°C for 48h, and no obvious
	degradation and precipitation were observed. The loss rate is less than 5% within the expiration
	date under appropriate storage condition.
Restrictions:	For Research Use only
Handling	
Format:	Liquid
Buffer:	0.01M PBS, pH 7.4, containing 0.05 % Proclin-300, 50 % glycerol.
Preservative:	ProClin
Precaution of Use:	This product contains ProClin: a POISONOUS AND HAZARDOUS SUBSTANCE which should be
	handled by trained staff only.
Storage:	4 °C,-20 °C
Storage Comment:	Store at 4°C for frequent use. Stored at -20°C in a manual defrost freezer for two year without
	detectable loss of activity. Avoid repeated freeze-thaw cycles.
Expiry Date:	24 months



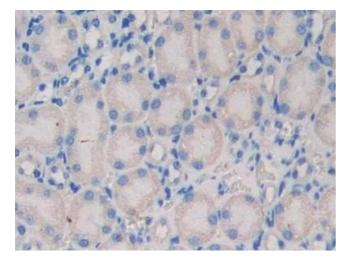
Western Blotting

Image 1. Detection of NEXN in Mouse Lung lysate using Polyclonal Antibody to Nexilin (NEXN)



Western Blotting

Image 2. Detection of Recombinant NEXN, Mouse using Polyclonal Antibody to Nexilin (NEXN)



Immunohistochemistry

Image 3. Detection of NEXN in Mouse Kidney Tissue using Polyclonal Antibody to Nexilin (NEXN)

Please check the product details page for more images. Overall 8 images are available for ABIN7443539.