# antibodies -online.com









# Overview

Quantity:	100 μL
Target:	SNAP23
Binding Specificity:	AA 1-211
Reactivity:	Human
Host:	Rabbit
Clonality:	Polyclonal
Conjugate:	This SNAP23 antibody is un-conjugated
Application:	Western Blotting (WB), Immunohistochemistry (IHC), Immunoprecipitation (IP), Immunocytochemistry (ICC)

# **Product Details**

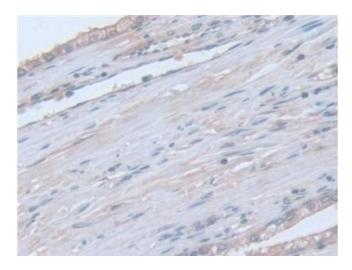
Purpose:	Polyclonal Antibody to Synaptosomal Associated Protein 23kDa (SNAP23)
Immunogen:	Recombinant Synaptosomal Associated Protein 23kDa (SNAP23) corresdonding to Met1~Ser211
Isotype:	IgG
Specificity:	The antibody is a rabbit polyclonal antibody raised against SNAP23. It has been selected for its ability to recognize SNAP23 in immunohistochemical staining and western blotting.
Cross-Reactivity:	Mouse, Rat
Purification:	Antigen-specific affinity chromatography followed by Protein A affinity chromatography

Expiry Date:

Target Details	
Target:	SNAP23
Alternative Name:	Synaptosomal Associated Protein 23kDa (SNAP23 Products)
Background:	SNAP23A, SNAP23B, Vesicle-membrane fusion protein SNAP-23
Application Details	
Application Notes:	Western blotting: 0.5-2 $\mu$ g/mL Immunohistochemistry: 5-20 $\mu$ g/mL Immunocytochemistry: 5-20 $\mu$ g/mL Optimal working dilutions must be determined by end user.
Comment:	The thermal stability is described by the loss rate. The loss rate was determined by accelerated thermal degradation test, that is, incubate the protein at 37°C for 48h, and no obvious degradation and precipitation were observed. The loss rate is less than 5% within the expiration date under appropriate storage condition.
Restrictions:	For Research Use only
Handling	
Format:	Liquid
Buffer:	0.01M PBS, pH 7.4, containing 0.05 % Proclin-300, 50 % glycerol.
Preservative:	ProClin
Precaution of Use:	This product contains ProClin: a POISONOUS AND HAZARDOUS SUBSTANCE which should be handled by trained staff only.
Storage:	4 °C,-20 °C
Storage Comment:	Store at 4°C for frequent use. Stored at -20°C in a manual defrost freezer for two year without


detectable loss of activity. Avoid repeated freeze-thaw cycles.

24 months



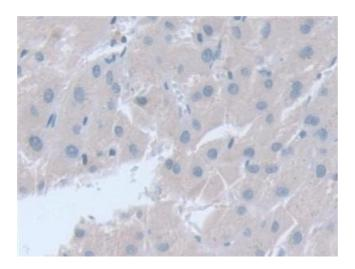
# **Immunohistochemistry**

**Image 1.** Detection of SNAP23 in Human Prostate Tissue using Polyclonal Antibody to Synaptosomal Associated Protein 23 kDa (SNAP23)



## **Western Blotting**

Image 2. Detection of Recombinant SNAP23, Human using Polyclonal Antibody to Synaptosomal Associated Protein 23 kDa (SNAP23)



# **Immunohistochemistry**

**Image 3.** Detection of SNAP23 in Human Liver Tissue using Polyclonal Antibody to Synaptosomal Associated Protein 23 kDa (SNAP23)

Please check the product details page for more images. Overall 7 images are available for ABIN7444214.