

Datasheet for ABIN7550973

LGALS14 Protein (AA 1-139) (His tag)





Go to Product page

_						
	1//	Д	rv	16	٦/	٨
	W	\vdash	ΙV	Ιt	٦,	/V

Quantity:	1 mg
Target:	LGALS14
Protein Characteristics:	AA 1-139
Origin:	Human
Source:	HEK-293 Cells
Protein Type:	Recombinant
Purification tag / Conjugate:	This LGALS14 protein is labelled with His tag.

Product Details

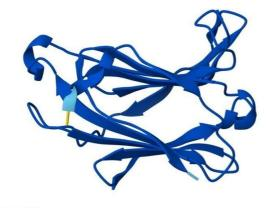
Purpose:	Custom-made recombinant LGALS14 Protein expressed in mammalian cells.
Sequence:	MSSLPVPYTL PVSLPVGSCV IITGTPILTF VKDPQLEVNF YTGMDEDSDI AFQFRLHFGH
	PAIMNSCVFG IWRYEEKCYY LPFEDGKPFE LCIYVRHKEY KVMVNGQRIY NFAHRFPPAS
	VKMLQVFRDI SLTRVLISD Sequence without tag. The proposed Purification-Tag is based on
	experiences with the expression system, a different complexity of the protein could make
	another tag necessary. In case you have a special request, please contact us.
Specificity:	If you are looking for a specific domain and are interested in a partial protein or a different
	isoform, please contact us regarding an individual offer.
Characteristics:	Key Benefits:
	Made to order protein - from design to production - by highly experienced protein experts.
	 Protein expressed in mammalian cells and purified in one-step affinity chromatography
	The optimized expression system ensures reliability for intracellular, secreted and
	transmembrane proteins.

	State-of-the-art algorithm used for plasmid design (Gene synthesis).
	This protein is a made-to-order protein and will be made for the first time for your order. Our
	experts in the lab try to ensure that you receive soluble protein.
	If you are not interested in a full length protein, please contact us for individual protein fragments.
	The big advantage of ordering our made-to-order proteins in comparison to ordering custom made proteins from other companies is that there is no financial obligation in case the protein cannot be expressed or purified.
Purity:	> 90 % as determined by Bis-Tris PAGE, anti-tag ELISA, Western Blot and analytical SEC (HPLC)
Grade:	custom-made
Target Details	
Target:	LGALS14
Alternative Name:	LGALS14 (LGALS14 Products)
Background:	Placental protein 13-like (Charcot-Leyden crystal protein 2) (CLC2) (Galectin-14) (Gal-
	14),FUNCTION: Binds beta-galactoside and lactose. Strong inducer of T-cell apoptosis.
	{ECO:0000269 PubMed:19497882}.
Molecular Weight:	16.1 kDa
UniProt:	Q8TCE9
Application Details	
Application Notes:	We expect the protein to work for functional studies. As the protein has not been tested for
	functional studies yet we cannot offer a guarantee though.
Restrictions:	For Research Use only
Handling	
Format:	Liquid
Buffer:	The buffer composition is at the discretion of the manufacturer.
Handling Advice:	Avoid repeated freeze-thaw cycles.

Handling


Storage:	-80 °C
Storage Comment:	Store at -80°C.
Expiry Date:	12 months

Images



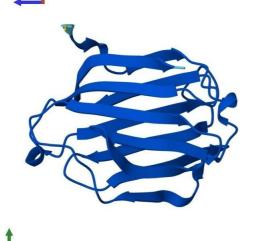
Protein Structure

Image 1. AlphaFold protein structure predicition of Human Recombinant LGALS14 Protein, UniprotID Q8TCE9



Protein Structure

Image 2. AlphaFold protein structure predicition of Human Recombinant LGALS14 Protein, UniprotID Q8TCE9



Protein Structure

Image 3. AlphaFold protein structure predicition of Human Recombinant LGALS14 Protein, UniprotID Q8TCE9